arXiv:1810.08337v3 [q-fin.PR] 18 Mar 2020

OPTIMAL HEDGING UNDER FAST-VARYING STOCHASTIC VOLATILITY

JOSSELIN GARNIER*AND KNUT SØLNA[†]

Abstract. In a market with a rough or Markovian mean-reverting stochastic volatility there is no perfect hedge. Here it is shown how various delta-type hedging strategies perform and can be evaluated in such markets in the case of European options. A precise characterization of the hedging cost, the replication cost caused by the volatility fluctuations, is presented in an asymptotic regime of rapid mean reversion for the volatility fluctuations. The optimal dynamic asset based hedging strategy in the considered regime is identified as the so-called "practitioners" delta hedging scheme. It is moreover shown that the performances of the delta-type hedging schemes are essentially independent of the regularity of the volatility paths in the considered regime and that the hedging costs are related to a Vega risk martingale whose magnitude is proportional to a new market risk parameter. It is also shown via numerical simulations that the proposed hedging schemes which derive from option price approximations in the regime of rapid mean reversion, are robust: the "practitioners" delta hedging scheme that is identified as being optimal by our asymptotic analysis when the mean reversion time is small seems to be optimal with arbitrary mean reversion times.

Key words. Stochastic volatility, Rough volatility, Hedging, Risk Quantification,

AMS subject classifications. 91G80, 60H10, 60G22, 60K37.

1. Introduction. We consider an incomplete market with stochastic volatility model for the underlying. Our main objective is to characterize the performance of option hedging schemes in such markets. The rather general class of stochastic volatility models that we consider incorporates standard Markovian volatility models and also rough volatility models that have received a lot of attention recently, see [1, 18, 17, 20, 2, 12] and the literature reviews in [16, 15]. In the context of portfolio optimization Markovian models have been considered for instance in [11], while recently the non-Markovian case was considered in [5, 6, 7].

Here we model the volatility as a smooth function of a volatility factor that is a stationary Volterra type Gaussian process. In the standard volatility model the volatility factor is a mean-reverting Markov process such as an Ornstein-Uhlenbeck process. In the rough volatility model the correlation function of the volatility factor decays rapidly at the origin, faster than the decay associated with a Markov process, producing rough paths. The decay rate is characterized by the Hurst exponent H. The Gaussian volatility factor may be chosen for instance as a fractional Ornstein-Uhlenbeck process with Hurst exponent H < 1/2. The main asymptotic context that we consider is a rapidly mean-reverting volatility situation. The results presented here build on and extend those presented in [15] regarding option pricing for such models. Here we extend this framework to a more general class of volatility models and analyze the performance of a large class of hedging strategies for European options that we call dynamic asset (DA) based hedging schemes. A DA scheme is based on a replicating portfolio made of some number of underlyings and some amount in the bank account. In particular, this class contains the "delta", δ , hedging strategies, in which the number of underlyings in the portfolio is the δ of the price, that is, the partial derivative of the option price with respect to the underlying price. For the classic Black-Scholes model with a constant volatility this strategy makes it possible

^{*}Centre de Mathématiques Appliquées, Ecole Polytechnique, 91128 Palaiseau Cedex, France josselin.garnier@polytechnique.edu

[†]Department of Mathematics, University of California, Irvine CA 92697 ksolna@math.uci.edu

to trade in a self-financing manner in the underlying and the bank account to perfectly replicate the payoff of the option. In the situation when the volatility is stochastic such a scheme accumulates extra cost during the lifetime of the option due to the fluctuations in the volatility. We consider here two main market situations: (I) the option trades at the Black-Scholes option price at the "effective volatility" or a Black-Scholes market, this is discussed in Section 5.1; (II) the market incorporates the effects of rapid volatility fluctuations and trades at a corrected price or a *corrected market*, this is discussed in Section 5.2. Here (I) the effective volatility refers to the root mean square of the volatility process averaged with respect to the invariant distribution of the volatility factor and (II) the corrected price refers to the Black-Scholes price at the effective volatility with a correction which follows from an asymptotic analysis of the rapidly mean-reverting situation, see Proposition 4.1. We assume that the mean reversion time of the volatility factor is small relative to the diffusion time of the underlying price. We remark that the distinction between the market situations (I) and (II) is important in the case of early exercise. Note moreover that we consider several canonical ways of computing the effective δ of the replication strategy. These are described in more detail below. In the case that "vol-of-vol" is zero, that is in the limit of small volatility fluctuations, these δs become the standard Black-Scholes δ and the hedging strategies become the standard self-financing replicating strategy. In the case of a fluctuating volatility we present here a novel and precise characterization of the extra *hedging cost* that accumulates due to the fluctuations. For the strategy (I) this extra cost is semimartingale with in general a non-zero mean and variance that we quantify, while for the strategy (II) the extra cost is a true martingale and we compute its variance. We compute the costs for the DA hedging strategies and we identify the optimal hedging strategy within the DA class that minimizes the variance of the hedging cost in our regime. We allow for early exercise when evaluating the cost and we show how the cost depends on the relative exercise time. It is important to note that our results are universal in that they hold for both rough (H < 1/2) and classic Markovian stochastic volatility factors in the regime of rapid mean reversion. However, in a regime of slow, rather than fast mean reversion, or when H > 1/2, this picture changes qualitatively and results regarding these regimes will be presented elsewhere. Note, moreover, that we here consider the case with "leverage", which means that the volatility factor is correlated with the Brownian motion driving the underlying price. In fact, in the situation with zero correlation all the hedging approaches coincide and the cost is characterized fully by the Vega risk martingale.

The role of stochastic volatility for delta hedging schemes in the uncorrelated case has been discussed in [23]. Underhedged and overhedged situations are discussed there and we revisit such a characterization here in the correlated case. Superheging schemes provide an upper bound for the replication cost [26, 25]. Here we present a statistical characterization of the hedging cost which can be used for a "value at risk" type characterization of the hedging cost. When stochastic volatility is mixing and rapidly mean-reverting the hedging cost was discussed in [24] in the case without leverage and in [8] in the case with leverage. We extend here this discussion to get explicit expressions for the hedging schemes with a view toward minimizing replication cost, portfolio construction from the point of view of utility optimization is discussed in [11] in the context of stochastic volatility in various asymptotic regimes. Our objective is indeed to characterize analytically the performance of classic (including delta) hedging schemes which plays an important role in practical risk mitigation schemes [22]. In [19] the importance of the leverage in determining risk in hedging schemes is emphasized and explored from an empirical perspective. Here we give an analytic description of hedging risk (mean and variance of the hedging cost) in particular for the delta hedging schemes discussed in [19] in the context of leverage and rapid mean reversion.

Outline of paper: First, in Section 2 we summarize the main result of the paper. Then, in Section 3, we discuss the details of the modeling of the market with a fast mean-reverting stochastic volatility and in Section 4 we give the leading order stochastic volatility price correction for a European option in this model. Note that when we refer to leading order below we refer to terms of order $\sqrt{\varepsilon/T}$ or larger with ε being the mean reversion time of the volatility factor and T the time to maturity. Then we present the main result of the paper in Section 5 on the characterization of the hedging costs for the various hedging schemes that we consider. The hedging strategies are computed relative to leading order price approximations, which closely approximates the price in the asymptotic regime we consider with $\varepsilon/T \ll 1$. We discuss in more detail the main effective parameters that are necessary to implement the strategies and those that characterize the hedging costs in Sections 6 and 7. We specialize to the case of a call option in Section 8 and we present numerical illustrations of the asymptotic results. In Section 9 we present some Monte Carlo simulations where we compute the actual hedging costs for the various hedging schemes in the case of call options. We find that the hedging schemes we have set forth based on the asymptotic theory in the regime of rapid mean reversion perform well also when the mean reversion time is of the same order as the time to maturity. We finally provide some concluding remarks in Section 10.

2. Summary of Main Results. We consider in this section hedging of a European option with payoff $h(X_T)$ with T the maturity and X_t the underlying. The underlying is assumed to follow a diffusion process with a stochastic volatility as described in Section 3, Eq. (3.1). In this paper we do not consider short rate effects, corresponding to assuming as numeraire the zero coupon bond with maturity T. Moreover, we do not consider effects associated with dividends, transaction cost or market price of volatility risk. An important assumption is, however, that we assume a non-zero "leverage", which means that the volatility factor is driven by a Brownian motion that is correlated with the Brownian motion driving the underlying, see Eq. (3.6) below. Our main objective is to identify analytically the *hedging cost*. We assume a regime where the mean reversion time of the volatility factor is small relative to the diffusion time of the underlying which is on the scale of the maturity T, that is, we consider a rapidly mean-reverting stationary volatility. We present asymptotic results in the regime of rapid mean reversion and below we make precise the sense of the approximation. Our class of volatility models incorporates standard Markovian volatility models and rough volatility models.

Let the root mean square or "historical" volatility be denoted by $\bar{\sigma}$ (see Eq. (4.6) below for the definition). Moreover, let $Q^{(0)}(t, x; \sigma)$ be the standard Black-Scholes (European option) price at volatility level σ evaluated at time t and current value x for the underlying. Then the price that incorporates the leading order correction due to the rapidly mean-reverting stochastic volatility is:

$$P(t,x) = Q^{(0)}(t,x;\bar{\sigma}) + D(T-t) \left(x \partial_x (x^2 \partial_x^2) \right) Q^{(0)}(t,x;\bar{\sigma}),$$
(2.1)
3

see Section 4. Here D is an *effective pricing parameter* that can be calibrated from observations of the implied volatility skew, see Section 6.

We construct a replicating portfolio so that a_t is the number of underlyings at time t and b_t is the amount in the bank account. The value of the portfolio is then

$$V_t = a_t X_t + b_t. (2.2)$$

The portfolio is required to replicate the price of the option so it replicates the payoff at maturity $V_T = h(X_T)$. The net payment stream provided by the market over the time interval (0,T) due to changes in the price of the underlying is

$$\int_0^T a_s dX_s.$$

The change in the portfolio value that is not "financed" by the market has to be paid by the portfolio holder and we call this the cost function:

$$E_T = h(X_T) - \int_0^T a_s dX_s$$

This hedging scheme is called a DA scheme if a_t is a function of t and X_t . The general class of DA hedging schemes contains the delta hedging strategies, that is to say, the strategies in which the number $a_t = \delta(t, X_t)$ of underlyings in the portfolio at time t is the derivative of the price of the option with respect to the value of the underlying. We consider first two main delta hedging strategies characterized by the chosen "delta":

(HW): The delta of the corrected price:

$$\delta^{\mathrm{HW}}(t,x) = \partial_x P(t,x), \qquad (2.3)$$

with P given by (2.1).

(BS): The delta of the Black-Scholes price at the implied volatility:

$$\delta^{\mathrm{BS}}(t,x) = \partial_x Q^{(0)}(t,x;\sigma)|_{\sigma=\sigma(t,x)},\tag{2.4}$$

with the implied volatility $\sigma(t, x)$ solving

$$P(t,x) = Q^{(0)}(t,x;\sigma(t,x)).$$
(2.5)

Note that we here define the implied volatility relative to the corrected price P.

In the case that the volatility is constant and equal to $\bar{\sigma}$, corresponding to the standard Black-Scholes model, these approaches coincide and the portfolios are self-financing. In the case that the volatility is fluctuating, the model is incomplete and we accumulate additional hedging cost during the lifetime of the option. We remark that with no leverage effect (which means that the volatility factor is independent of the Brownian motion driving the underlying price), then D = 0 and the two approaches coincide and give the same hedging cost.

By (2.5), the delta of hedging scheme (HW) corresponds to

$$\delta^{\mathrm{HW}}(t,x) = \partial_x Q^{(0)}(t,x;\sigma(x,t)) + \partial_\sigma Q^{(0)}(t,x;\sigma(x,t)) \times \partial_x \sigma(x,t)$$
4

This scheme is referred to as the *minimum variance delta* in the recent paper [19] by Hull and White. They find by empirical comparison of a few strategies that this hedging approach is the one associated with minimum hedging risk or cost variance. In [19] the minimum variance delta and enhanced performance is motivated by the presence of leverage. Here we quantify the means and variances of the hedging costs analytically and correspondingly identify analytically the hedging approach with minimum hedging cost variance in our setting, which is not the (HW) scheme.

The costs of the hedging strategies are characterized by the three market parameters

$$\bar{\sigma}, D, \Gamma,$$

see Section 6. The first and second are sufficient to characterize the price as we have remarked above, the third is a *hedging risk* parameter. Consider the situation when we construct a hedging portfolio of value $P(t, X_t)$ and write the total hedging cost at maturity T by

$$E_T^{\rm C} = P(0, X_0) + Y_T^{\rm C}, \quad {\rm C} = {\rm HW}, {\rm BS},$$
(2.6)

for the two choices of hedging delta. Here X_0 is the underlying value at initiation time t = 0 and $P(0, X_0)$ the initiation cost of the portfolio. Then in a sense made precise below the random part of the cost at maturity Y_T^{HW} is

$$Y_T^{\mathrm{HW}} = \Gamma \int_0^T \left(x^2 \partial_x^2 \right)^2 Q^{(0)}(s, X_s; \bar{\sigma}) dB_s = \Gamma \int_0^T \frac{\partial_\sigma Q^{(0)}(s, X_s; \bar{\sigma})}{T - s} dB_s,$$

for *B* a standard Brownian motion. If the price sensitivity to volatility changes, the Vega, is small, then the Vega risk is small as well. The sensitivity to Vega in the cost accumulation becomes larger as one approaches maturity. The cost does not depend on the market pricing parameter *D*, and hence it does not depend on the leverage correlation parameter ρ either (ρ is the correlation between the volatility factor and the Brownian motion driving the underlying price, see Eq. (3.6) below). However, it is proportional to the hedging risk parameter Γ which does not depend on ρ and which is the central new parameter. Thus, the hedging approach is *leverage compensating* in that it "immunizes" the portfolio with respect to "leverage risk". In the particular case of a European call option with strike *K*, i.e. $h(x) = (x - K)^+$, we have $\mathbb{E}[Y_T^{\text{HW}} | \mathcal{F}_0] = 0$ and

$$\operatorname{Var}\left(Y_T^{\mathrm{HW}} \mid \mathcal{F}_0\right) = \left(\frac{K\Gamma}{\bar{\sigma}}\right)^2 \frac{1}{2\pi} \int_0^1 \exp\left(-\frac{d_-^2}{1+s}\right) \frac{1}{\sqrt{1-s^2}} ds, \qquad (2.7)$$

with the standard Black-Scholes parameter

$$d_{\pm} = \frac{\log(X_0/K)}{\sqrt{\tau}} \pm \frac{\sqrt{\tau}}{2}, \qquad \tau = \bar{\sigma}^2 T.$$
 (2.8)

Here the expectation and variance are taken conditionally on the information at time zero. We show this hedging cost variance at maturity in Figure 2.1 as a function of relative time to maturity, $\tau = \bar{\sigma}^2 T$, and moneyness, $m = X_0/K$.

We next state the important result that leverage makes the "practitioners" hedging approach superior. We have explicitly $\mathbb{E}[Y_T^{BS} \mid \mathcal{F}_0] = 0$ and

$$\operatorname{Var}\left(Y_{T}^{\mathrm{BS}} \mid \mathcal{F}_{0}\right) = \operatorname{Var}\left(Y_{T}^{\mathrm{HW}} \mid \mathcal{F}_{0}\right) \left(1 - \left(\frac{D}{\bar{\sigma}\Gamma}\right)^{2}\right), \text{ with } \left|\frac{D}{\bar{\sigma}\Gamma}\right| \leq |\rho| \leq 1, \quad (2.9)$$

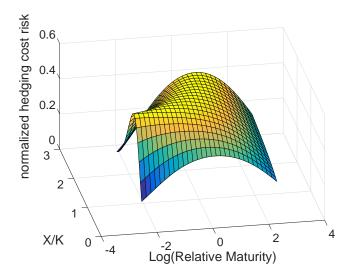


FIG. 2.1. The figure shows the normalized hedging cost standard deviation $St.Dev(Y_T^{HW})\bar{\sigma}/(K\Gamma)$ as function of relative time to maturity $\tau = \bar{\sigma}^2 T$ and moneyness $m = X_0/K$.

which implies $\operatorname{Var}(Y_T^{\mathrm{BS}} | \mathcal{F}_0) \leq \operatorname{Var}(Y_T^{\mathrm{HW}} | \mathcal{F}_0)$. The main result of this paper is then set forth in Section 8.3, Proposition 8.3: the (BS) hedging scheme minimizes the hedging cost variance among all DA hedging schemes, thus is the true minimum variance hedging scheme in the regime discussed here! This result is proved in the regime of fast mean reversion and confirmed by the numerical simulations reported in Section 9. These simulations also reveal that the result is robust with respect to the scaling regime: the hedging cost variance of the (BS) strategy is always smaller than (or equal to) the one of the (HW) strategy.

In Section 7 we discuss the explicit expressions of the effective market parameters when the volatility model is the exponential of a standard or fractional (with Hurst exponent H < 1/2) Ornstein-Uhlenbeck process. In this case we have

$$\frac{D}{\bar{\sigma}\Gamma} \approx \rho. \tag{2.10}$$

Note that the implementation of the delta hedging schemes (HW) and (BS) requires the knowledge of the two effective market parameters $\bar{\sigma}$ and D. Below we will also discuss the case when we choose a "homogenized" or "historical" delta:

(H): The delta of the Black-Scholes price at the historical volatility:

$$\delta^{\mathrm{H}}(t,x) = \partial_x Q^{(0)}(t,x;\bar{\sigma}).$$
(2.11)

This hedging scheme (H) can be implemented with only the knowledge of $\bar{\sigma}$ and does not require calibration based on pricing data. However, in all cases implementing the hedging scheme and simultaneously characterizing the hedging cost mean and variance requires the knowledge of all three market parameters ($\bar{\sigma}, D, \Gamma$). For the scheme (H) we can write as in Eq. (2.6) for the hedging cost at maturity:

$$E_T^{\rm H} = P(0, X_0) + Y_T^{\rm H}, \qquad (2.12)$$

and it follows from Proposition 8.3 that $\operatorname{Var}\left(Y_T^{\mathrm{H}} \mid \mathcal{F}_0\right) \geq \operatorname{Var}\left(Y_T^{\mathrm{BS}} \mid \mathcal{F}_0\right)$. In particular for a European call with strike K we have $\mathbb{E}\left[Y_T^{\mathrm{H}} \mid \mathcal{F}_0\right] = 0$ and

$$\operatorname{Var}\left(Y_{T}^{\mathrm{H}} \mid \mathcal{F}_{0}\right) = \operatorname{Var}\left(Y_{T}^{\mathrm{HW}} \mid \mathcal{F}_{0}\right) + \left(\frac{KD}{\bar{\sigma}^{2}}\right)^{2} \hat{w}^{\mathrm{H}}(d_{-}),$$
(2.13)

with d_{-} given by (2.8) and

$$\hat{w}^{\mathrm{H}}(d) = \frac{2}{\pi} \int_{0}^{1} \exp\left(-\frac{d^{2}}{1+s}\right) \frac{1}{\sqrt{1-s^{2}}} \left[d^{4} \frac{(1-s)^{2}}{(1+s)^{4}} + d^{2} \frac{6s(1-s)}{(1+s)^{3}} + \frac{3s^{2}}{(1+s)^{2}} - \frac{1}{2}\right] ds$$
$$-\frac{d^{2} \exp(-d^{2})}{2\pi}.$$
(2.14)

We present numerical simulations in the case of European call options in Section 9. We find that the (BS) hedging scheme performs well even beyond the regime of rapid mean reversion which is the asymptotic regime from which it derives. We summarize the form of the deltas introduced in the case of European call options:

$$\begin{split} \delta^{\rm H}(t,x) &= \mathcal{N}(d_{+}), \\ \delta^{\rm BS}(t,x) &= \delta^{\rm H}(t,x) + \mathcal{D}\frac{d_{-}^2 \exp(-d_{-}^2/2)}{x\sqrt{\tau}}, \\ \delta^{\rm HW}(t,x) &= \delta^{\rm H}(t,x) + \mathcal{D}\frac{(d_{-}^2 - 1)\exp(-d_{-}^2/2)}{x\sqrt{\tau}}, \end{split}$$

with \mathcal{N} the cumulative normal distribution and d_{\pm}, τ given by (2.8). Here \mathcal{D} is a canonical hedging parameter. This parameter can in fact be calibrated from the implied volatility skew, while the calibration approach we promote here is to calibrate this from historical price paths so as to minimize the hedging cost with respect to this parameter.

Below we will also present the results for the hedging costs in the case with early exercise t < T. Before we present such hedging risk characterizations in cases with general payoffs and exercise times in Section 5 we discuss the modeling of the stochastic volatility in Section 3 and the asymptotic pricing formula in Section 4.

3. A Class of Fast Mean Reverting Rough Volatility Models. Consider the price of the risky asset which follows, under the historical measure, the stochastic differential equation:

$$dX_t = X_t \left(d\mu_t + \sigma_t^{\varepsilon} dW_t^* \right), \tag{3.1}$$

with W^* a standard Brownian motion. In this paper we assume that the short term interest rate r = 0 and that the drift is negligible, so we set $\mu = 0$. The stochastic volatility is a stationary process of the form

$$\sigma_t^{\varepsilon} = F(Z_t^{\varepsilon}). \tag{3.2}$$

The stochastic volatility is not a Gaussian process but it is a function of the volatility factor Z_t^{ε} that is a scaled stationary Gaussian process:

$$Z_t^{\varepsilon} = \sigma_z \int_{-\infty}^t \mathcal{K}^{\varepsilon}(t-s) dW_s, \qquad (3.3)$$

where W_t is a standard Brownian motion under the historical measure and

$$\mathcal{K}^{\varepsilon}(t) = \frac{1}{\sqrt{\varepsilon}} \mathcal{K}\left(\frac{t}{\varepsilon}\right). \tag{3.4}$$

We have introduced the mean reversion time scale ε which is the small time scale in our problem. It means in particular that we consider contracts whose time to maturity is long compared to the natural time scale of the volatility factor. Thus, we refer to the volatility factor and associated volatility process as *rapidly mean-reverting*.

- We make the following assumption regarding the volatility model:
- (i) $\mathcal{K} \in L^2(0,\infty)$ with $\int_0^\infty \mathcal{K}^2(u) du = 1$ and $\mathcal{K} \in L^1(0,\infty)$.
- (ii) There is a d > 1 so that:

$$|\mathcal{K}(t)| = O(t^{-d}) \quad \text{as} \quad t \to \infty.$$
(3.5)

(iii) F is smooth increasing and bounded from below (away from zero) and from above.

Under these conditions Z_t^{ε} has mean zero and variance σ_z^2 . We assume that W_t^* is a Brownian motion that is correlated to the stochastic volatility through

$$W_t^* = \rho W_t + \sqrt{1 - \rho^2} W_t', \qquad (3.6)$$

where the Brownian motion W'_t is independent of W_t . The function F is assumed to be one-to-one, positive-valued, smooth, bounded and with bounded derivatives. Accordingly, the filtration \mathcal{F}_t generated by (W'_t, W_t) is also the one generated by X_t . Indeed, it is equivalent to the one generated by (W^*_t, W_t) , or $(W^*_t, Z^{\varepsilon}_t)$. Since F is oneto-one, it is equivalent to the one generated by $(W^*_t, \sigma^{\varepsilon}_t)$. Since F is positive-valued, it is equivalent to the one generated by $(W^*_t, \sigma^{\varepsilon}_t)$.

The volatility may thus be a mixing process or a rough process with rapid decay of correlations at the origin. In the latter case the volatility is neither a martingale nor a Markov process. We discuss next some particular volatility models.

3.1. Standard Ornstein-Uhlenbeck Model. Here we discuss the standard model where Z_t^{ε} is the scaled Ornstein Uhlenbeck (OU) process. It has the form (3.3-3.4) with $\mathcal{K}(t) = \sqrt{2} \exp(-t)$. The OU process Z_t^{ε} is a centered Gaussian process with covariance of the form

$$\mathbb{E}[Z_t^{\varepsilon} Z_{t+s}^{\varepsilon}] = \sigma_z^2 \mathcal{C}_Z \left(\frac{s}{\varepsilon}\right), \tag{3.7}$$

with $C_Z(s) = \exp(-|s|)$. It solves a Langevin equation driven by standard Brownian motion. It is a martingale and a Markov process, which allows for the use of stochastic calculus [8].

3.2. Rough Volatility Models. We discuss here the model where Z_t^{ε} is the scaled fractional Ornstein Uhlenbeck (fOU) process with Hurst exponent $H \in (0, 1/2)$. This process is described in more detail in Appendix B, it has the form (3.3-3.4) with

$$\mathcal{K}(t) = \frac{\sqrt{2\sin(\pi H)}}{\Gamma(H + \frac{1}{2})} \Big[t^{H - \frac{1}{2}} - \int_0^t (t - s)^{H - \frac{1}{2}} e^{-s} ds \Big].$$
(3.8)

The fOU process Z_t^{ε} is a centered Gaussian process with covariance of the form (3.7) with $C_Z(0) = 1$, see Eq. (B.6). Compared to the standard OU process addressed in

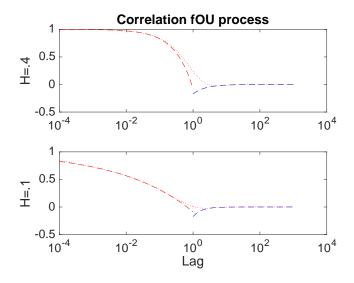


FIG. 3.1. The dotted lines show the correlation functions C_Z for H = .4 (top plot) and H = .1 (bottom plot). Note that for large lags the correlation function is slightly negative. Note also the rapid decay of the correlations at the origin, increasingly so with smaller H. The dashed lines are the approximations in Eqs. (3.9) and (3.10).

the previous subsection, we allow here for more general volatility factors to capture the situations discussed in a number of recent empirical findings that the volatility process is rough corresponding to rapid decay of C_Z at the origin [17]. We arrive at such a situation by assuming that the OU process is driven by a fractional Brownian motion with Hurst exponent $H \in (0, 1/2)$ rather than a standard Brownian motion [3]. As described in Appendix B this gives a volatility factor that is *rough*. We have specifically now that the covariance function C_Z is rough at zero in the sense:

$$C_Z(s) = 1 - \frac{1}{\Gamma(2H+1)} s^{2H} + o(s^{2H}), \qquad s \ll 1,$$
(3.9)

while it is integrable and it decays as s^{2H-2} at infinity:

$$C_Z(s) = \frac{1}{\Gamma(2H-1)} s^{2H-2} + o(s^{2H-2}), \qquad s \gg 1, \tag{3.10}$$

see Figure 3.1. This behavior of the covariance function is inherited by the volatility process σ_t^{ε} itself, see Eqs. (B.13) and (B.14). For more details regarding this model we refer to [15].

4. Prices of European Options. We are interested in computing the option price defined as the martingale

$$M_t = \mathbb{E}^{\star} [h(X_T) \mid \mathcal{F}_t], \qquad (4.1)$$

where h is a smooth function, $0 \le t \le T$. In fact weaker assumptions are possible for h, as we only need to control the function $Q_t^{(0)}(x)$ defined below rather than h, as is discussed in [14, Section 4] where the extension to more general h such as $h(x) = (x - K)^+$ is addressed. The expectation in Eq. (4.1) is computed with respect to the pricing measure \mathbb{P}^* . Recall that we assume that the short term interest rate r = 0, moreover that the drift $\mu = 0$ under the historical measure. We make here one more assumption in that the market price of volatility risk is assumed to be zero so that $\mathbb{P} = \mathbb{P}^*$ and indeed the models for X_t coincide under the pricing measure \mathbb{P}^* and the historical measure \mathbb{P} . We remark first that the case with nonzero interest rate and drift (under the historical measure) could have been analyzed in the framework presented below, however, for simplicity of expression we do not include this generality here. We remark second that the case with a non-zero market price of risk gives slightly more involved option price correction formulas than those presented below, see [8, 9]. This distinction is relevant in the case that we want to use information from the observed prices and the associated implied volatility skew for calibration of the hedging strategy, see the discussion in Section 6. In this paper we compute the hedging cost statistics under the historical measure.

We introduce the standard Black-Scholes operator at zero interest rate and constant volatility σ :

$$\mathcal{L}_{\rm BS}(\sigma) = \partial_t + \frac{1}{2}\sigma^2 x^2 \partial_x^2.$$
(4.2)

We exploit the fact that the price process is a martingale to obtain an approximation, via constructing an explicit function P(t, x) so that P(T, x) = h(x) and so that $P(t, X_t)$ is a martingale up to first order corrective terms in ε . Then, indeed $P(t, X_t)$ gives the approximation for M_t up to first order in ε . The leading order price is the price at the homogenized or constant parameters. The following proposition gives the first-order correction to the expression for the martingale M_t in the regime of ε small.

PROPOSITION 4.1. We have

$$\lim_{\varepsilon \to 0} \varepsilon^{-1/2} \sup_{t \in [0,T]} \mathbb{E} \left[|M_t - P(t, X_t)|^2 \right]^{1/2} = 0,$$
(4.3)

where

$$P(t,x) = Q_t^{(0)}(x) + \sqrt{\varepsilon}\rho Q_t^{(1)}(x), \qquad (4.4)$$

 $Q_t^{(0)}(x)$ is deterministic and given by the Black-Scholes formula with constant volatility $\bar{\sigma}$,

$$\mathcal{L}_{\rm BS}(\bar{\sigma})Q_t^{(0)}(x) = 0, \qquad Q_T^{(0)}(x) = h(x),$$
(4.5)

with

$$\bar{\sigma}^2 = \left\langle F^2 \right\rangle = \int_{\mathbb{R}} F(\sigma_{\mathbf{z}} z)^2 p(z) dz, \qquad (4.6)$$

p(z) the pdf of the standard normal distribution, $Q_t^{(1)}(x)$ is the deterministic correction solving

$$\mathcal{L}_{\mathrm{BS}}(\bar{\sigma})Q_t^{(1)}(x) = -\overline{D}\left(x\partial_x(x^2\partial_x^2)\right)Q_t^{(0)}(x), \qquad Q_T^{(1)}(x) = 0.$$
(4.7)

The deterministic correction is

$$Q_t^{(1)}(x) = (T-t)\overline{D}\left(x\partial_x(x^2\partial_x^2)\right)Q_t^{(0)}(x),\tag{4.8}$$

where the coefficient \overline{D} is defined by

$$\overline{D} = \sigma_{z} \int_{0}^{\infty} \left[\iint_{\mathbb{R}^{2}} F(\sigma_{z} z) (FF')(\sigma_{z} z') p_{\mathcal{C}_{\mathcal{K}}(s,0)}(z,z') dz dz' \right] \mathcal{K}(s) ds, \qquad (4.9)$$
10

with $p_C(z, z')$ the pdf of the bivariate normal distribution with mean zero and covariance matrix

$$\begin{pmatrix} 1 & C \\ C & 1 \end{pmatrix}, \tag{4.10}$$

and

$$\mathcal{C}_{\mathcal{K}}(s,s') = \int_0^\infty \mathcal{K}(s+v)\mathcal{K}(s'+v)dv.$$
(4.11)

The mixing (Markov) case is proved in [8, 9] and the rough case is derived in [15]. More precisely, the above statement concerns a generalization of the volatility model addressed in [15] and can be derived via a straightforward modification of the proof presented there. Thus, we see that the effect of the volatility fluctuations gives a price modification that is of the order of $\varepsilon^{1/2}$ and which is determined by the effective parameter \overline{D} only. The main result of this paper is a precise statistical characterization of hedging cost in the context of fast mean-reverting stochastic volatility. Our novel analysis uses the analytic framework set forth in [15]. As for the case of option prices the hedging cost results are for the general volatility model (3.2). Therefore they apply in particular in a uniform way to the cases of Markov and rough volatility.

We remark that the rough volatility case H < 1/2 and the mixing case are qualitatively similar. As a matter of fact, the parameter \overline{D} for the standard OU process of Subsection 3.1 is the limit as $H \nearrow 1/2$ of the parameter \overline{D} of the fOU process of Subsection 3.2 (this can be shown by using the dominated convergence theorem and the convergence of (3.8) to $\sqrt{2} \exp(-t)$). However, the "long-memory" case addressed in [16], corresponding to H > 1/2, is different. In this case the volatility "history" plays a crucial role and gives a qualitatively different picture from the point of view of pricing and hedging. This is also the case for small volatility fluctuations as presented in [14] which in fact is quite similar in its analysis to a slow volatility factor. In the case of a slow volatility factor, slow relative to the maturity horizon, the volatility will in fact appear as non-stationary on the time scale of the maturity. These other cases will be discussed elsewhere.

5. Hedging Cost Accumulation. In the following sections we derive the results for the costs associated with the hedging schemes introduced above in the context of European options. We summarize in the next proposition these results. We introduced the hedging schemes (H), (HW), (BS) in Section 2. In Section 5.4 we introduce the modified scheme (\tilde{H}) where the delta is chosen to be $\delta^{\rm H}$ as in the (H) scheme, however, the value of the portfolio is chosen to be P(t, x) rather than $Q_t^{(0)}(x)$ as in the (H) scheme. The following proposition follows directly from Propositions 5.3, 5.4, 5.6, 5.9 and Section 5.4. It gives the leading-order expressions of the expectations and the variances of the hedging costs (the leading order is $\sqrt{\varepsilon}$ for the expectation and ε for the variance).

PROPOSITION 5.1. If we write the hedging cost in the form

$$E_t^{\rm C} = P(0, X_0) + Y_t^{\rm C}, \quad for \, {\rm C} = {\rm H}, {\rm HW}, {\rm BS}, \tilde{{\rm H}},$$
¹¹
(5.1)

then we have

$$\lim_{\varepsilon \to 0} \mathbb{E}\left[\left(\varepsilon^{-1/2} \mathbb{E}\left[Y_t^{\mathrm{H}} \mid \mathcal{F}_0 \right] - \frac{(t-T)}{T} \frac{\rho \overline{D}}{\bar{\sigma}^2} g(X_0, T) \right)^2 \right]^{1/2} = 0,$$
(5.2)

$$\lim_{\varepsilon \to 0} \mathbb{E} \left[\left(\varepsilon^{-1/2} \mathbb{E} \left[Y_t^{C} \mid \mathcal{F}_0 \right] \right)^2 \right]^{1/2} = 0, \quad for C = HW, BS, \tilde{H},$$
(5.3)

and

$$\lim_{\varepsilon \to 0} \mathbb{E}\left[\left| \varepsilon^{-1} \operatorname{Var} \left(Y_t^{\mathrm{HW}} \mid \mathcal{F}_0 \right) - \frac{\overline{\Gamma}^2}{\bar{\sigma}^2} v(X_0, t, T) \right| \right] = 0,$$
(5.4)

$$\lim_{\varepsilon \to 0} \mathbb{E}\left[\left| \varepsilon^{-1} \operatorname{Var} \left(Y_t^{\mathcal{C}} \mid \mathcal{F}_0 \right) - \frac{\overline{\Gamma}^2}{\overline{\sigma}^2} v(X_0, t, T) - \frac{\rho^2 \overline{D}^2}{\overline{\sigma}^4} w^{\mathcal{C}}(X_0, t, T) \right| \right] = 0, \quad (5.5)$$

for $C = H, BS, \tilde{H}$, where \overline{D} and $\overline{\Gamma}$ are the parameters given by (4.9) and (5.41) and g, v, w^{C} are cost mean and variance functions that depend on the payoff function h.

The explicit forms of g, v, w^{C} are given in Section 8, Proposition 8.1, in the case of European call options $h(x) = (x - K)^{+}$.

Remark. In the following we show that, up to terms of order $o(\sqrt{\varepsilon})$:

$$\begin{split} E_t^{\rm HW} &- P(0, X_0) = N_t^{(1)}, \\ E_t^{\rm BS} &- P(0, X_0) = N_t^{(1)} + \sqrt{\varepsilon} \rho N_t^{(2)}, \\ E_t^{\tilde{\rm H}} &- P(0, X_0) = N_t^{(1)} + \sqrt{\varepsilon} \rho \tilde{N}_t^{(2)}, \end{split}$$

where $N^{(1)}$, resp. $N^{(2)}$, $\tilde{N}^{(2)}$, are the martingales defined in Eq. (5.13), resp. Eq. (5.14), Eq. (5.57). It is in fact the negative correlation between $N^{(1)}$ and $N^{(2)}$ that makes the (BS) scheme superior, see Section 8.3. In the case of the scheme (H) the hedging cost is characterized by

$$E_t^{\mathrm{H}} - Q_0^{(0)}(X_0) = N_t^{(1)} + \sqrt{\varepsilon}\rho\overline{D} \int_0^t \left(x\partial_x(x^2\partial_x^2)\right) Q_s^{(0)}(X_s) ds$$

with

$$\mathbb{E}\left[\sqrt{\varepsilon}\rho\overline{D}\int_0^t \left(x\partial_x(x^2\partial_x^2)\right)Q_s^{(0)}(X_s)ds \mid \mathcal{F}_0\right] = \left(\frac{t}{T}\right)\left(P(0,X_0) - Q_0^{(0)}(X_0)\right)$$

Here and below $(x\partial_x(x^2\partial_x^2))Q_s^{(0)}(X_s)$ stands for $(x\partial_x(x^2\partial_x^2))Q_s^{(0)}(x)$ evaluated at $x = X_s$. We next derive these results.

5.1. Hedging Cost Process with (H) Hedging Strategy. Consider the (H) hedging scheme. We assume that the *effective volatility* $\bar{\sigma}$ is known and choose here the number of underlyings in the replicating portfolio as the " δ " of the Black-Scholes price evaluated at the *effective volatility* and the current price for the underlying. Thus, we consider here the situation with "homogenized" or "historical" delta:

$$a_t^{\rm H} = \delta^{\rm H}(t, X_t), \qquad \delta^{\rm H}(t, x) = \partial_x Q_t^{(0)}(x),$$
 (5.6)
12

as in Eq. (2.11). Moreover, in this section we choose the value of the portfolio $V_t^{\rm H}$ to replicate the Black-Scholes price $Q_t^{(0)}(X_t)$ evaluated at the effective volatility:

$$V_t^{\rm H} = Q_t^{(0)}(X_t), \quad 0 \le t \le T,$$
(5.7)

and $b_t^{\rm H} = Q_t^{(0)}(X_t) - a_t^{\rm H} X_t$. As mentioned this hedging scheme can then be implemented knowing only $\bar{\sigma}$. As we will show though in order to characterize the hedging cost mean and variance we need to know also the effective market parameters (D, Γ) . The portfolio replicates the payoff at maturity $V_T^{\rm H} = Q_T^{(0)}(X_T) = h(X_T)$. The cost function is:

$$E_t^{\rm H} = V_t^{\rm H} - \int_0^t a_s^{\rm H} dX_s, \qquad (5.8)$$

with in particular $E_0^{\rm H} = Q_0^{(0)}(X_0)$. We aim to understand how this cost can be characterized.

Using the fact that $Q^{(0)}$ solves the Black-Scholes equation we find

$$dE_t^{\rm H} = dV_t^{\rm H} - a_t^{\rm H} dX_t = \left(\partial_t + \frac{1}{2} (\sigma_t^{\varepsilon})^2 (x^2 \partial_x^2)\right) Q_t^{(0)}(X_t) dt + \partial_x Q_t^{(0)}(X_t) dX_t - a_t^{\rm H} dX_t = \frac{1}{2} \left((\sigma_t^{\varepsilon})^2 - \bar{\sigma}^2 \right) (x^2 \partial_x^2) Q_t^{(0)}(X_t) dt.$$
(5.9)

We remark that we can write

$$dE_t^{\mathrm{H}} = \frac{1}{2} \left((\sigma_t^{\varepsilon})^2 - \bar{\sigma}^2 \right) \frac{\nu_t(X_t)}{\bar{\sigma}(T-t)} dt$$

where we introduced the "Vega":

$$\nu_t(x) = \partial_{\bar{\sigma}} Q_t^{(0)}(x) = \bar{\sigma} (T-t) \left(x^2 \partial_x^2 \right) Q_t^{(0)}(x).$$
(5.10)

Note that in the special case of constant volatility we have $\sigma_t^{\varepsilon} \equiv \bar{\sigma}$ and thus $dE_t^{\rm H} = 0$, which means that the cost is deterministic and given by the Black-Scholes price:

$$\mathbb{E}[E_t^{\mathrm{H}} \mid \mathcal{F}_0] = Q_0^{(0)}(X_0), \quad \operatorname{Var}(E_t^{\mathrm{H}} \mid \mathcal{F}_0) = 0, \quad 0 \le t \le T.$$

In the rapid stochastic volatility case (3.2), we can identify the leading-order terms of the cost. Two equivalent expressions can be determined as shown in Lemma 5.2. They will be useful to compute the mean and variance of the cost in the next propositions.

LEMMA 5.2. The hedging cost satisfies

$$\lim_{\varepsilon \to 0} \varepsilon^{-1/2} \sup_{t \in [0,T]} \mathbb{E} \left[|E_t^{\rm H} - \hat{E}_t^{\rm H}|^2 \right]^{1/2} = 0,$$
(5.11)

where

$$\hat{E}_t^{\rm H} = Q_0^{(0)}(X_0) + \varepsilon^{1/2} \rho \left(Q_0^{(1)}(X_0) - Q_t^{(1)}(X_t) \right) + N_t^{(1)} + \varepsilon^{1/2} \rho N_t^{(2)}, \tag{5.12}$$

 $N_t^{\left(1
ight)}$ and $N_t^{\left(2
ight)}$ are the martingales starting at zero

$$N_t^{(1)} = \int_0^t (x^2 \partial_x^2) Q_s^{(0)}(X_s) d\psi_s^{\varepsilon}, \qquad (5.13)$$

$$N_t^{(2)} = \int_0^t (x\partial_x) Q_s^{(1)}(X_s) \sigma_s^{\varepsilon} dW_s^*, \qquad (5.14)$$

with

$$\psi_t^{\varepsilon} = \mathbb{E}\Big[\frac{1}{2}\int_0^T \left((\sigma_s^{\varepsilon})^2 - \overline{\sigma}^2\right) ds \mid \mathcal{F}_t\Big].$$
(5.15)

We also have

$$\lim_{\varepsilon \to 0} \varepsilon^{-1/2} \sup_{t \in [0,T]} \mathbb{E} \left[|E_t^{\rm H} - \check{E}_t^{\rm H}|^2 \right]^{1/2} = 0,$$
(5.16)

where

$$\check{E}_t^{\rm H} = Q_0^{(0)}(X_0) + \varepsilon^{1/2} \rho \overline{D} \int_0^t \left(x \partial_x (x^2 \partial_x^2) \right) Q_s^{(0)}(X_s) ds + N_t^{(1)}.$$
(5.17)

Note that the difference in Eq (5.12) can be interpreted as the cost of trading the correction over the interval (0, t) and $N^{(2)}$ is (minus) the martingale part of this cost which gives Eq. (5.17) in view of the problems solved by $Q^{(0)}$ and $Q^{(1)}$ as stated in Proposition 4.1. Moreover, we can write from (4.8):

$$\lim_{\Delta t \downarrow 0} \frac{\mathbb{E}\left[\check{E}_{t+\Delta t}^{\mathrm{H}} - \check{E}_{t}^{\mathrm{H}} \mid \mathcal{F}_{t}\right]}{\Delta t} = \frac{\varepsilon^{1/2} \rho Q_{t}^{(1)}(X_{t})}{T - t},$$

so that the current "coherent cost flux" corresponds to the accumulation of the cost of the correction over the interval remaining until maturity.

Proof. Let ϕ_t^{ε} be defined as the expected accumulated square volatility deviation in between the present and maturity:

$$\phi_t^{\varepsilon} = \mathbb{E}\Big[\frac{1}{2}\int_t^T \big((\sigma_s^{\varepsilon})^2 - \overline{\sigma}^2\big)ds \mid \mathcal{F}_t\Big].$$
(5.18)

Then we have

$$\phi_t^{\varepsilon} = \psi_t^{\varepsilon} - \frac{1}{2} \int_0^t \left((\sigma_s^{\varepsilon})^2 - \overline{\sigma}^2 \right) ds,$$

where the martingale ψ_t^{ε} is defined by (5.15). $(\psi_t^{\varepsilon})_{t \in [0,T]}$ is a square-integrable martingale that satisfies the following properties:

• The quadratic covariation of ψ^{ε} and W is

$$d\langle\psi^{\varepsilon},W\rangle_{t} = \vartheta^{\varepsilon}_{t}dt, \qquad \vartheta^{\varepsilon}_{t} = \sigma_{z}\int_{t}^{T} \mathbb{E}\big[FF'(Z^{\varepsilon}_{s}) \mid \mathcal{F}_{t}\big]\mathcal{K}^{\varepsilon}(s-t)ds, \quad (5.19)$$

with $\mathcal{K}^{\varepsilon}$ of the form (3.4).

• There exists a constant K_T such that we have almost surely

$$\sup_{t \in [0,T]} \left| \vartheta_t^{\varepsilon} \right| \le K_T \varepsilon^{1/2}.$$
(5.20)

The first part was proved in [16, Lemma B.1]. The second part follows from the fact that $\mathcal{K}^{\varepsilon}(t) = \mathcal{K}(t/\varepsilon)/\sqrt{\varepsilon}, \ \mathcal{K} \in L^1(0, \infty)$.

We define the martingales starting from zero at time zero:

$$dN_t^{(0)} = (x\partial_x)Q_t^{(0)}(X_t)\sigma_t^{\varepsilon}dW_t^*, \qquad (5.21)$$

$$dN_t^{(3)} = \left(x\partial_x(x^2\partial_x^2)\right)Q_t^{(0)}(X_t)\sigma_t^\varepsilon\phi_t^\varepsilon dW_t^*.$$
(5.22)

Then Eqs. (31) and (36) in [15] read:

$$\frac{1}{2} \left((\sigma_t^{\varepsilon})^2 - \overline{\sigma}^2 \right) \left(x^2 \partial_x^2 \right) Q_t^{(0)}(X_t) dt = dQ_t^{(0)}(X_t) - dN_t^{(0)},$$

$$dQ_t^{(0)}(X_t) = -d \left[\phi_t^{\varepsilon} \left(x^2 \partial_x^2 \right) Q_t^{(0)}(X_t) + \varepsilon^{1/2} \rho Q_t^{(1)}(X_t) \right] \\
+ \frac{1}{2} \left(x^2 \partial_x^2 (x^2 \partial_x^2) \right) Q_t^{(0)}(X_t) \left((\sigma_t^{\varepsilon})^2 - \overline{\sigma}^2 \right) \phi_t^{\varepsilon} dt \\
+ \frac{\varepsilon^{1/2}}{2} \rho \left(x^2 \partial_x^2 \right) Q_t^{(1)}(X_t) \left((\sigma_t^{\varepsilon})^2 - \overline{\sigma}^2 \right) dt \\
+ \rho \left(x \partial_x (x^2 \partial_x^2) \right) Q_t^{(0)}(X_t) \left(\sigma_t^{\varepsilon} \vartheta_t^{\varepsilon} - \varepsilon^{1/2} \overline{D} \right) dt \\
+ dN_t^{(0)} + dN_t^{(1)} + \varepsilon^{1/2} \rho dN_t^{(2)} + dN_t^{(3)}.$$
(5.23)

In [15] it is shown that the third, fourth, and fifth terms of the right-hand side of (5.24) are smaller than $\varepsilon^{1/2}$. That is, if we introduce for any $t \in [0, T]$:

$$R_{t,T}^{(1)} = \int_{t}^{T} \frac{1}{2} \left(x^2 \partial_x^2 (x^2 \partial_x^2) \right) Q_s^{(0)}(X_s) \left((\sigma_s^\varepsilon)^2 - \overline{\sigma}^2 \right) \phi_s^\varepsilon ds, \tag{5.25}$$

$$R_{t,T}^{(2)} = \int_t^T \frac{\varepsilon^{1/2}}{2} \rho\left(x^2 \partial_x^2\right) Q_s^{(1)}(X_s) \left((\sigma_s^\varepsilon)^2 - \overline{\sigma}^2\right) ds, \tag{5.26}$$

$$R_{t,T}^{(3)} = \int_{t}^{T} \rho \left(x \partial_x (x^2 \partial_x^2) \right) Q_s^{(0)}(X_s) \left(\sigma_s^{\varepsilon} \vartheta_s^{\varepsilon} - \varepsilon^{1/2} \overline{D} \right) ds, \tag{5.27}$$

we have for j = 1, 2, 3,

$$\lim_{\varepsilon \to 0} \varepsilon^{-1/2} \sup_{t \in [0,T]} \mathbb{E} \left[(R_{t,T}^{(j)})^2 \right]^{1/2} = 0.$$
(5.28)

From Proposition 4.1 we have that

$$-dQ_{t}^{(1)}(X_{t}) = \overline{D} \left(x \partial_{x} (x^{2} \partial_{x}^{2}) \right) Q_{t}^{(0)}(X_{t}) dt - dN_{t}^{(2)} - \frac{1}{2} \left(x^{2} \partial_{x}^{2} \right) Q_{t}^{(1)}(X_{t}) \left((\sigma_{t}^{\varepsilon})^{2} - \overline{\sigma}^{2} \right) dt.$$
(5.29)

It then follows from (5.9)-(5.23)-(5.24)-(5.29) that

$$dE_t^{\rm H} = \varepsilon^{1/2} \rho \overline{D} \big(x \partial_x (x^2 \partial_x^2) \big) Q_t^{(0)}(X_t) dt + dR_{t,T}^{(1)} + dR_{t,T}^{(3)} - d \big[\phi_t^{\varepsilon} \big(x^2 \partial_x^2 \big) Q_t^{(0)}(X_t) \big] + dN_t^{(1)} + dN_t^{(3)}.$$
(5.30)

It follows from Lemma A.2 that the first term in the second line of Eq. (5.30) is small:

$$\lim_{\varepsilon \to 0} \varepsilon^{-1/2} \sup_{t \in [0,T]} \mathbb{E} \left[\left| \int_0^t -d \left[\phi_s^\varepsilon \left(x^2 \partial_x^2 \right) Q_s^{(0)}(X_s) \right] \right|^2 \right]^{1/2} = 0,$$
(5.31)

and the third term, i.e. the martingale $N_t^{(3)}$, is small as well:

$$\lim_{\varepsilon \to 0} \varepsilon^{-1/2} \sup_{t \in [0,T]} \mathbb{E} \left[\left| N_t^{(3)} \right|^2 \right]^{1/2} = 0.$$
15

We then get (5.16-5.17). Finally, by substracting (5.12) from (5.17), we obtain

$$\check{E}_{t}^{\mathrm{H}} - \hat{E}_{t}^{\mathrm{H}} = \varepsilon^{1/2} \rho \Big[\overline{D} \int_{0}^{t} \big(x \partial_{x} (x^{2} \partial_{x}^{2}) \big) Q_{s}^{(0)}(X_{s}) ds - N_{t}^{(2)} \Big] - \varepsilon^{1/2} \rho \big(Q_{0}^{(1)}(X_{0}) - Q_{t}^{(1)}(X_{t}) \big),$$

which gives with (5.26) and (5.29) that

$$\check{E}_t^{\rm H} = \hat{E}_t^{\rm H} + R_{0,T}^{(2)} - R_{t,T}^{(2)},$$

so that (5.28) gives (5.11-5.12). □

We next consider the expected hedging cost. We find that, if we exercise at some time $0 \le t \le T$, the extra hedging cost beyond the Black-Scholes price at the effective volatility is the fraction t/T of the price correction at the initiation time:

PROPOSITION 5.3. The mean hedging cost satisfies

$$\lim_{\varepsilon \to 0} \mathbb{E} \left[\left(\varepsilon^{-1/2} \mathbb{E} \left[E_t^{\mathrm{H}} - E_0^{\mathrm{H}} \mid \mathcal{F}_0 \right] - \frac{t}{T} \rho Q_0^{(1)}(X_0) \right)^2 \right]^{1/2} = 0, \quad (5.32)$$

with $E_0^{\mathrm{H}} = Q_0^{(0)}(X_0)$. Therefore, we have

$$\lim_{\varepsilon \to 0} \mathbb{E} \left[\left(\varepsilon^{-1/2} \left(\mathbb{E} \left[E_t^{\mathrm{H}} \mid \mathcal{F}_0 \right] - P(0, X_0) \right) - \frac{t - T}{T} \rho Q_0^{(1)}(X_0) \right)^2 \right]^{1/2} = 0, \quad (5.33)$$

which gives (5.2).

Proof. From (5.17) we have

$$\varepsilon^{-1/2} \mathbb{E}\big[\check{E}_t^{\mathrm{H}} - Q_0^{(0)}(X_0) \mid \mathcal{F}_0\big] = \rho \overline{D} \int_0^t \mathbb{E}\big[\big(x \partial_x (x^2 \partial_x^2)\big) Q_s^{(0)}(X_s) \mid \mathcal{F}_0\big] ds.$$
(5.34)

Using (5.16), Lemma A.11 (Eq. (A.17)), and dominated convergence theorem, it follows that

$$\lim_{\varepsilon \to 0} \mathbb{E}\left[\left(\varepsilon^{-1/2} \mathbb{E} \left[E_t^{\mathrm{H}} - E_0^{\mathrm{H}} \mid \mathcal{F}_0 \right] - \rho \overline{D} \int_0^t \mathbb{E} \left[\left(x \partial_x (x^2 \partial_x^2) \right) Q_s^{(0)}(\tilde{X}_s) \mid \mathcal{F}_0 \right] ds \right)^2 \right] = 0,$$
(5.35)

with

$$d\tilde{X}_t = \bar{\sigma}\tilde{X}_t dW_t^*, \qquad \tilde{X}_0 = X_0.$$
(5.36)

On the one hand, from (4.7) we get

$$\rho \overline{D} \int_0^t \mathbb{E} \left[\left(x \partial_x (x^2 \partial_x^2) \right) Q_s^{(0)}(\tilde{X}_s) \mid \mathcal{F}_0 \right] ds = -\rho \mathbb{E} \left[\int_0^t \mathcal{L}_{BS}(\bar{\sigma}) Q_s^{(1)}(\tilde{X}_s) ds \mid \mathcal{F}_0 \right] \\ = -\rho \mathbb{E} \left[Q_t^{(1)}(\tilde{X}_t) - Q_0^{(1)}(\tilde{X}_0) \mid \mathcal{F}_0 \right],$$

which is equal to 0 at t = 0 and equal to $\rho Q_0^{(1)}(X_0)$ at t = T. On the other hand, we have by Itô's formula and (4.5) that

$$\mathbb{E}\left[\left(x\partial_x(x^2\partial_x^2)\right)Q_s^{(0)}(\tilde{X}_s) \mid \mathcal{F}_0\right] = \left(x\partial_x(x^2\partial_x^2)\right)Q_0^{(0)}(X_0),$$
16

which shows that the integral term in (5.35) is a linear function in t. Therefore it is equal to $(t/T)\rho Q_0^{(1)}(X_0)$, which completes the proof of (5.32). \square We are also interested in the risk or uncertainty in the hedging cost if we exercise

We are also interested in the risk or uncertainty in the hedging cost if we exercise at or before expiry. We find that the magnitude of the cost fluctuations is of order $\sqrt{\varepsilon}$. We have an explicit integral expression for the variance of the hedging cost fluctuations (to leading order ε) as explained in the following proposition:

PROPOSITION 5.4. The asymptotic variance of the cost fluctuations satisfies

$$\lim_{\varepsilon \to 0} \mathbb{E}\left[\left| \varepsilon^{-1} \operatorname{Var} \left(E_t^{\mathrm{H}} - E_0^{\mathrm{H}} \mid \mathcal{F}_0 \right) - \mathcal{V}_t^{(1)}(X_0) - 2\mathcal{V}_t^{(2)}(X_0) - \mathcal{V}_t^{(3)}(X_0) \right| \right] = 0, (5.37)$$

with

$$\mathcal{V}_{t}^{(1)}(x_{0}) = 2\rho^{2}\overline{D}^{2} \int_{\mathbb{R}} dz p(z) \int_{0}^{t} ds(t-s) \left(\left(x\partial_{x}(x^{2}\partial_{x}^{2}) \right) Q_{s}^{(0)}(x_{0}e^{\bar{\sigma}\sqrt{s}z-\bar{\sigma}^{2}s/2}) \right)^{2} - \left(\frac{t}{T}\rho Q_{0}^{(1)}(x_{0}) \right)^{2},$$
(5.38)

$$\mathcal{V}_{t}^{(2)}(x_{0}) = \rho^{2}\overline{D}^{2} \int_{\mathbb{R}} dz p(z) \int_{0}^{t} ds(t-s) \left(\left((x\partial_{x})^{2} (x^{2}\partial_{x}^{2}) \right) Q_{s}^{(0)}(x_{0}e^{\bar{\sigma}\sqrt{s}z-\bar{\sigma}^{2}s/2} \right) \\ \times \left((x^{2}\partial_{x}^{2}) Q_{s}^{(0)}(x_{0}e^{\bar{\sigma}\sqrt{s}z-\bar{\sigma}^{2}s/2} \right),$$
(5.39)

$$\mathcal{V}_{t}^{(3)}(x_{0}) = \overline{\Gamma}^{2} \int_{\mathbb{R}} dz p(z) \int_{0}^{t} ds \left((x^{2} \partial_{x}^{2}) Q_{s}^{(0)}(x_{0} e^{\bar{\sigma} \sqrt{s}z - \bar{\sigma}^{2}s/2} \right)^{2}.$$
 (5.40)

Here p(z) is the pdf of the standard normal distribution, $\overline{\Gamma}$ is the parameter

$$\overline{\Gamma}^2 = 2\sigma_z^2 \int_0^\infty \int_s^\infty \left[\iint_{\mathbb{R}^2} FF'(\sigma_z z) FF'(\sigma_z z') p_{\mathcal{C}_{\mathcal{K}}(s,s')}(z,z') dz dz' \right] \mathcal{K}(s) \mathcal{K}(s') ds' ds,$$
(5.41)

and p_C is the pdf of the bivariate normal distribution with covariance matrix (4.10) and $C_{\mathcal{K}}(s,s')$ is defined by (4.11).

Proof. From (5.11) and (5.17), we can write

$$\varepsilon^{-1} \operatorname{Var} \left(E_t^{\mathrm{H}} - E_0^{\mathrm{H}} \mid \mathcal{F}_0 \right) = V_1^{\varepsilon} + 2V_2^{\varepsilon} + V_3^{\varepsilon} + o(1),$$
(5.42)

$$V_1^{\varepsilon} = \operatorname{Var}\left(\rho \overline{D} \int_0^t \left(x \partial_x (x^2 \partial_x^2)\right) Q_s^{(0)}(X_s) ds \mid \mathcal{F}_0\right), \tag{5.43}$$

$$V_2^{\varepsilon} = \varepsilon^{-1/2} \operatorname{Cov}\left(\rho \overline{D} \int_0^t \left(x \partial_x (x^2 \partial_x^2)\right) Q_s^{(0)}(X_s) ds, N_t^{(1)} \mid \mathcal{F}_0\right),$$
(5.44)

$$V_3^{\varepsilon} = \varepsilon^{-1} \operatorname{Var} \left(N_t^{(1)} \mid \mathcal{F}_0 \right).$$
(5.45)

Note that we have $x^2 \partial_x^2 = (x \partial_x)^2 - x \partial_x$. It follows that

$$\mathcal{L}_{BS}(\bar{\sigma})((x\partial_x)^j(x^2\partial_x^2))Q_t^{(0)}(x) = 0, \quad j = 0, 1, \dots$$

Then one can show that V_1^{ε} converges in L^1 to $\mathcal{V}_t^{(1)}(X_0)$ (given by Eq. (5.38)) by Lemma A.13-Eq. (A.21) and Proposition 5.3. Similarly, using the expression (5.13) of $N^{(1)}$, one can show that V_2^{ε} and V_3^{ε} converge in L^1 to $\mathcal{V}_t^{(2)}(X_0)$ and $\mathcal{V}_t^{(3)}(X_0)$ (given by Eqs. (5.39) and (5.40)) by Lemma A.2 and by Lemma A.13-Eqs. (A.22-A.23) respectively. \Box

We illustrate the above result in the case of a European call option in Section 8.

5.2. Hedging Cost Process using (HW) Hedging Strategy. In this section we analyze the hedging scheme (HW) described by Eq. (2.3) where we use a "corrected delta" to construct the portfolio. That is, we now use the corrected Black-Scholes price in Proposition 4.1 and associated delta and value function.

Thus, we construct a replicating portfolio so that a_t^{HW} is the number of underlyings at time t and b_t^{HW} is the amount in the bank account according to the corrected strategy. The value of the portfolio is now

$$V_t^{\rm HW} = a_t^{\rm HW} X_t + b_t^{\rm HW}, \tag{5.46}$$

and we choose

$$a_t^{\mathrm{HW}} = \delta^{\mathrm{HW}}(t, X_t), \qquad \delta^{\mathrm{HW}}(t, x) = \partial_x P(t, x) = \partial_x \left(Q_t^{(0)} + \varepsilon^{1/2} \rho Q_t^{(1)} \right)(x). \tag{5.47}$$

We moreover require the portfolio to replicate the corrected option price so that the value of the portfolio is

$$V_t^{\rm HW} = P(t, X_t), \quad 0 \le t \le T,$$
 (5.48)

and $b_t^{\text{HW}} = P(t, X_t) - a_t^{\text{HW}} X_t$. Again the portfolio replicates the payoff at maturity $V_T^{\text{HW}} = P(T, X_T) = h(X_T)$. The financing cost of the portfolio is

$$E_t^{\rm HW} = V_t^{\rm HW} - \int_0^t a_s^{\rm HW} dX_s, \qquad (5.49)$$

with in particular $E_0^{\text{HW}} = P(0, X_0)$. We aim to understand how the cost is affected by using the corrected strategy. The following lemma shows that, by using the corrected hedging strategy, we have in the incomplete market restored the situation with existence of a self-financing replicating portfolio to the order of the approximation in the mean. Moreover the hedging cost is characterized by the martingale $N^{(1)}$ defined by (5.13).

LEMMA 5.5. The cost of the corrected hedging strategy satisfies

$$\lim_{\varepsilon \to 0} \varepsilon^{-1/2} \sup_{t \in [0,T]} \mathbb{E} \left[\left(E_t^{\mathrm{HW}} - P(0, X_0) - N_t^{(1)} \right)^2 \right]^{1/2} = 0,$$
(5.50)

where $N_t^{(1)}$ is the martingale defined in Lemma 5.2, Eq. (5.13).

Proof. In view of Eqs. (4.5) and (4.7) we find

$$dE_t^{\rm HW} = dV_t^{\rm HW} - a_t^{\rm HW} dX_t$$

= $\left(\partial_t + \frac{1}{2}(\sigma_t^{\varepsilon})^2 x^2 \partial_x^2\right) P(t, X_t) dt + \partial_x P(t, X_t) dX_t - a_t^{\rm HW} dX_t$
= $\frac{1}{2} \left((\sigma_t^{\varepsilon})^2 - \bar{\sigma}^2\right) \left(x^2 \partial_x^2\right) P(t, X_t) dt - \varepsilon^{1/2} \rho \overline{D} \left(x \partial_x (x^2 \partial_x^2)\right) Q_t^{(0)}(X_t) dt$

We define \tilde{E}^{HW} by

$$d\tilde{E}_t^{\rm HW} = \frac{1}{2} \left((\sigma_t^{\varepsilon})^2 - \bar{\sigma}^2 \right) \left(x^2 \partial_x^2 \right) Q_t^{(0)}(X_t) dt - \varepsilon^{1/2} \rho \overline{D} \left(x \partial_x (x^2 \partial_x^2) \right) Q_t^{(0)}(X_t) dt, \quad (5.51)$$

starting from $\tilde{E}_0^{\text{HW}} = P(0, X_0)$. Therefore

$$E_t^{\rm HW} - \tilde{E}_t^{\rm HW} = \rho \varepsilon^{1/2} \int_0^t \frac{1}{2} \left((\sigma_s^\varepsilon)^2 - \bar{\sigma}^2 \right) \left(x^2 \partial_x^2 \right) Q_s^{(1)}(X_s) ds$$

and we get from Lemma A.12:

$$\lim_{\varepsilon \to 0} \varepsilon^{-1/2} \sup_{t \in [0,T]} \mathbb{E} \left[(E_t^{\rm HW} - \tilde{E}_t^{\rm HW})^2 \right]^{1/2} = 0.$$
 (5.52)

We have from (5.9) and (5.51):

$$d\tilde{E}_t^{\rm HW} - dE_t^{\rm H} = -\varepsilon^{1/2} \rho \overline{D} \left(x \partial_x (x^2 \partial_x^2) \right) Q_t^{(0)}(X_t) dt.$$

Using (5.17) we get

$$\tilde{E}_t^{\text{HW}} - E_t^{\text{H}} + \check{E}_t^{\text{H}} = \tilde{E}_0^{\text{HW}} - E_0^{\text{H}} + \check{E}_0^{\text{H}} + N_t^{(1)}$$

= $P(0, X_0) - Q_0^{(0)}(X_0) + Q_0^{(0)}(X_0) + N_t^{(1)} = P(0, X_0) + N_t^{(1)}$.

Using (5.16) we find that

$$\lim_{\varepsilon \to 0} \varepsilon^{-1/2} \sup_{t \in [0,T]} \mathbb{E} \left[\left(\tilde{E}_t^{\mathrm{HW}} - P(0, X_0) - N_t^{(1)} \right)^2 \right]^{1/2}$$
$$= \lim_{\varepsilon \to 0} \varepsilon^{-1/2} \sup_{t \in [0,T]} \mathbb{E} \left[(E_t^{\mathrm{H}} - \check{E}_t^{\mathrm{H}})^2 \right]^{1/2} = 0,$$

which gives the desired result with Eq. (5.52).

This lemma allows us to characterize the mean and variance of the cost of the corrected hedging strategy.

PROPOSITION 5.6. The mean extra hedging cost beyond the corrected price is zero:

$$\lim_{\varepsilon \to 0} \mathbb{E} \left[\left(\varepsilon^{-1/2} \mathbb{E} \left[E_t^{\mathrm{HW}} - E_0^{\mathrm{HW}} \mid \mathcal{F}_0 \right] \right)^2 \right]^{1/2} = 0,$$
 (5.53)

with $E_0^{\text{HW}} = P(0, X_0)$. The variance of the cost fluctuations satisfies

$$\lim_{\varepsilon \to 0} \mathbb{E}\left[\left|\varepsilon^{-1} \operatorname{Var}\left(E_t^{\mathrm{HW}} - E_0^{\mathrm{HW}} \mid \mathcal{F}_0\right) - \mathcal{V}_t^{(3)}(X_0)\right|\right] = 0,$$
(5.54)

where $\mathcal{V}_t^{(3)}$ is given by (5.40).

Proof. The result on the mean follows from Lemma 5.5 and the fact that $N_t^{(1)}$ is a zero-mean martingale. The result on the variance follows from Lemma 5.5 and the formula for the asymptotic variance of $N_t^{(1)}$ obtained in Proposition 5.4. \Box

5.3. Hedging Cost with (BS) Hedging Strategy. We consider here the hedging scheme (BS) described in Section 2, that is using the delta of the BS price at the implied volatility δ^{BS} defined by (2.4) and (2.5). Here $Q^{(j)}(t, x; \sigma)$, j = 0, 1 stands for $Q_t^{(j)}(x)$ with the constant volatility σ instead of $\bar{\sigma}$. Since we here evaluate the BS hedging scheme which is based on computing the implied volatility we assume that the Black Scholes Vega, $\partial_{\sigma}Q^{(0)}$, is positive in the domain of interest. The problem of identifying the implied volatility in the case of a small correction is then well posed, see below. We remark that for the European put and call options that we discuss below the Vega is positive, as shown by the following lemma proved in Appendix D.

LEMMA 5.7. The Black-Scholes Vega, $\partial_{\sigma}Q^{(0)}(t,x)$, is well defined and positive for x > 0, t > 0 if the payoff function $h : [0, \infty) \to \mathbb{R}$ is convex and not affine and of at most polynomial growth. Using a similar technique as in the derivation of Lemma 5.2 and Proposition 5.4 we then find the following result.

LEMMA 5.8. The cost for the hedging scheme (BS), E^{BS} , satisfies

$$\lim_{\varepsilon \to 0} \varepsilon^{-1/2} \sup_{t \in [0,T]} \mathbb{E} \left[\left(E_t^{\mathrm{BS}} - \hat{E}_t^{\mathrm{BS}} \right)^2 \right]^{1/2} = 0,$$
(5.55)

where

$$\hat{E}_t^{\rm BS} = P(0, X_0) + N_t^{(1)} + \varepsilon^{1/2} \rho \tilde{N}_t, \qquad (5.56)$$

 $N_t^{(1)}$ is the martingale defined by (5.13), and \tilde{N}_t is the martingale defined by

$$\tilde{N}_t = \overline{D} \int_0^t \tilde{\mathcal{H}}_s(X_s) \sigma_s^\varepsilon dW_s^*, \tag{5.57}$$

$$\tilde{\mathcal{H}}_s(x) = \frac{1}{\overline{D}} \left(\left(x \partial_x \right) - \left(\frac{x \partial_x \partial_\sigma Q^{(0)}(s, x; \bar{\sigma})}{\partial_\sigma Q^{(0)}(s, x; \bar{\sigma})} \right) \right) Q^{(1)}(s, x; \bar{\sigma}).$$
(5.58)

Proof. The implied volatility $\sigma(t, x)$ is such that

$$Q^{(0)}(t,x;\sigma(t,x)) = P(t,x) = Q^{(0)}(t,x;\bar{\sigma}) + \sqrt{\varepsilon}\rho Q^{(1)}(t,x;\bar{\sigma}).$$

Note that with $\partial_{\sigma} Q^{(0)}$, the Black-Scholes Vega, being continuous and not zero at $\bar{\sigma}$, we have by the implicit function theorem:

$$\sigma(t,x) - \bar{\sigma} = \frac{\sqrt{\varepsilon}\rho Q^{(1)}(t,x;\bar{\sigma})}{\partial_{\sigma} Q^{(0)}(t,x;\bar{\sigma})} + o(\sqrt{\varepsilon}).$$

The (BS) delta is:

$$\delta^{\mathrm{BS}}(t,x) = \left. \left(\partial_x Q^{(0)}(t,x;\sigma) \right) \right|_{\sigma=\sigma(t,x)} \\ = \left. \left(\partial_x \left(Q^{(0)}(t,x;\bar{\sigma}) + \partial_\sigma Q^{(0)}(t,x;\bar{\sigma})(\sigma-\bar{\sigma}) \right) \right) \right|_{\sigma=\sigma(t,x)} + o(\sqrt{\varepsilon}),$$

so that we can write:

$$\delta^{\mathrm{BS}}(t,x) = \delta^{\mathrm{H}}(t,x) + \sqrt{\varepsilon}\rho Q^{(1)}(t,x;\bar{\sigma}) \left(\frac{\partial_x \partial_\sigma Q^{(0)}(t,x;\bar{\sigma})}{\partial_\sigma Q^{(0)}(t,x;\bar{\sigma})}\right) + o(\sqrt{\varepsilon}).$$

Then it follows from Eqs. (5.8) and (5.12) that the cost is

$$\begin{split} E_t^{\rm BS} &= P(t, X_t) - \int_0^t \delta^{\rm BS}(s, X_s) dX_s \\ &= E_t^{\rm H} + \sqrt{\varepsilon} \rho Q_t^{(1)}(X_t) - \sqrt{\varepsilon} \rho \int_0^t \left(\frac{x \partial_x \partial_\sigma Q^{(0)}(s, X_s; \bar{\sigma})}{\partial_\sigma Q^{(0)}(s, X_s; \bar{\sigma})} \right) Q^{(1)}(s, X_s; \bar{\sigma}) \sigma_s^{\varepsilon} dW_s^* + o(\sqrt{\varepsilon}) \\ &= P(0, X_0) + N_t^{(1)} + \sqrt{\varepsilon} \rho N_t^{(2)} \\ &- \sqrt{\varepsilon} \rho \int_0^t \left(\frac{x \partial_x \partial_\sigma Q^{(0)}(s, X_s; \bar{\sigma})}{\partial_\sigma Q^{(0)}(s, X_s; \bar{\sigma})} \right) Q^{(1)}(s, X_s; \bar{\sigma}) \sigma_s^{\varepsilon} dW_s^* + o(\sqrt{\varepsilon}) \\ &= P(0, X_0) + N_t^{(1)} + \sqrt{\varepsilon} \rho \tilde{N}_t + o(\sqrt{\varepsilon}), \\ &= P(0, X_0) + N_t^{(1)} + \sqrt{\varepsilon} \rho \tilde{N}_t + o(\sqrt{\varepsilon}), \end{split}$$

with \tilde{N}_t defined by (5.57).

This lemma allows us to characterize the mean and variance of the cost of the (BS) hedging scheme.

PROPOSITION 5.9. The mean and variance of the cost fluctuations satisfy

$$\lim_{\varepsilon \to 0} \mathbb{E} \left[\left(\varepsilon^{-1/2} \mathbb{E} \left[E_t^{\mathrm{BS}} - E_0^{\mathrm{BS}} \mid \mathcal{F}_0 \right] \right)^2 \right]^{1/2} = 0,$$
(5.59)

$$\lim_{\varepsilon \to 0} \mathbb{E}\left[\left|\varepsilon^{-1} \operatorname{Var}\left(E_t^{\mathrm{BS}} - E_0^{\mathrm{BS}} \mid \mathcal{F}_0\right) - \tilde{\mathcal{V}}_t^{(1)}(X_0) - 2\tilde{\mathcal{V}}_t^{(2)}(X_0) - \tilde{\mathcal{V}}_t^{(3)}(X_0)\right|\right] = 0, \quad (5.60)$$

with $E_0^{\rm BS} = P(0, X_0),$

$$\tilde{\mathcal{V}}_{t}^{(1)}(x_{0}) = \rho^{2}\overline{D}^{2}\bar{\sigma}^{2} \int_{\mathbb{R}} dz p(z) \int_{0}^{t} ds \left(\tilde{\mathcal{H}}_{s}(x_{0}e^{\bar{\sigma}\sqrt{s}z-\bar{\sigma}^{2}s/2})\right)^{2}, \qquad (5.61)$$
$$\tilde{\mathcal{V}}_{t}^{(2)}(x_{0}) = \rho^{2}\overline{D}^{2} \int dz p(z) \int^{t} ds \,\tilde{\mathcal{H}}_{s}(x_{0}e^{\bar{\sigma}\sqrt{s}z-\bar{\sigma}^{2}s/2})$$

$$\begin{aligned} \varphi_t^{(2)}(x_0) &= \rho^2 \overline{D}^2 \int_{\mathbb{R}} dz p(z) \int_0^{\infty} ds \, \tilde{\mathcal{H}}_s(x_0 e^{\bar{\sigma}\sqrt{s}z - \bar{\sigma}^2 s/2}) \\ &\times \left(x^2 \partial^2 O^{(0)}(x_0 e^{\bar{\sigma}\sqrt{s}z - \bar{\sigma}^2 s/2}) \right) \end{aligned}$$
(5.62)

$$\times \left(x^2 \partial_x^2 Q_s^{(0)}(x_0 e^{\sigma \sqrt{sz - \sigma^2 s/2}} \right), \tag{5.62}$$

$$\tilde{\mathcal{V}}_t^{(3)}(x_0) = \overline{\Gamma}^2 \int_{\mathbb{R}} dz p(z) \int_0^z ds \left(x^2 \partial_x^2 Q_s^{(0)}(x_0 e^{\bar{\sigma}\sqrt{s}z - \bar{\sigma}^2 s/2} \right)^2, \tag{5.63}$$

where $\overline{\Gamma}$ is defined by (5.41) and $\tilde{\mathcal{H}}_s(x)$ is defined by (5.58).

5.4. Hedging Cost with a Modified (H) Hedging Strategy. To facilitate comparison of the schemes at early exercise times we here consider the hedging scheme (H) using the delta at the Black-Scholes price at the effective volatility, $\delta^{\rm H}$, however, modified in that the portfolio value is chosen to be the corrected price P(t, x) rather than the price $Q_t^{(0)}(x)$ at the effective volatility. We label this scheme ($\tilde{\rm H}$).

Note that using Eq. (5.12) we can write that the accumulated asymptotic hedging cost until time t has the form:

$$E_t^{\tilde{\mathrm{H}}} = P(t, X_t) - \int_0^t \delta^{\mathrm{H}}(s, X_s) dX_s = P(0, X_0) + N_t^{(1)} + \varepsilon^{1/2} \rho N_t^{(2)} + o(\varepsilon^{1/2}).$$
(5.64)

We then find that the hedging cost is characterized by Lemma 5.8 and Proposition 5.9 upon the replacements: $\tilde{N} \mapsto N^{(2)}$ and $\overline{D}\tilde{\mathcal{H}}_t(x) \mapsto (x\partial_x)Q_t^{(1)}(x)$.

6. On Estimation of Effective Market Parameters. For the above results to be useful we must be able to estimate the three market parameters discussed in Section 2

$$\bar{\sigma}, \qquad D = \sqrt{\varepsilon}\rho\overline{D}, \qquad \Gamma = \sqrt{\varepsilon}\,\overline{\Gamma}.$$
(6.1)

We refer to $D = \sqrt{\varepsilon \rho D}$ as an *effective pricing parameter* with the price correction being scaled by this parameter. The effective pricing parameter can together with the effective or historical volatility, $\bar{\sigma}$, be calibrated from observation of vanilla option prices and the associated implied volatility skew.

The parameter $\Gamma = \sqrt{\varepsilon \Gamma}$ is a *hedging risk parameter* and the magnitude of Vega risk martingale $N^{(1)}$ scales with this parameter. The hedging cost parameter can be calibrated from historical data. Indeed, by constructing the (HW) hedge for instance and recording the accumulated cost over times $t_i, i = 0, \ldots, n$ say, we will have an

estimate of the martingale $N^{(1)}$ at these times from which the parameter $\sqrt{\varepsilon\Gamma}$ can be estimated via a least squares procedure that fits the empirical variance of the martingale $N^{(1)}$ with the formula (5.45)-(5.40) in which only $\varepsilon\overline{\Gamma}^2$ is unknown. Then this "historical" hedging risk parameter estimate can be used to project future hedging cost (mean and variance), thus, the theory provides a bridge from historical to future hedging cost.

In more complex market situations and modeling, incorporating for instance (random) market price of volatility risk and interest rate, there will be additional parameters to estimate. The parameter D can, however, be calibrated from the observed volatility skew, even with a non-zero market price of risk, see [8, 9] where calibration based on the implied volatility skew is discussed in detail. The historical volatility $\bar{\sigma}$ can be calibrated from historical observations of the underlying price, while a corrected effective volatility σ^* can be calibrated from the implied volatility skew, and then the difference of these volatility measures leads to an estimate of the market price of volatility risk, see [9, Chapter 5] for details. In [10] a data calibration is carried out and there a fast volatility factor on the scale of a few days was identified and effective parameters were estimated. We stress that the asymptotic regime we consider here is one where the time to maturity is large compared to the time scale of the volatility factor. Thus, we do not consider in this paper short time to maturity asymptotics where the limit of small time to maturity is considered while other parameters are kept fixed. One important consequence of our modeling and regime is that the form of the price corrections and the hedging approach do not depend on the Hurst parameter in the rough case with $H \leq 1/2$, the expressions are in fact "universal" as a consequence of the assumption of a fast mean reverting volatility factor. The relevance of this regime and corroboration of the asymptotic results can be found in [13] which reports such a universality based on numerical simulations. In [13] the authors find that the "Hurst index under fractional volatility has a crucial impact on option prices when the maturity is short and speed of mean reversion is slow. On the contrary, the impact of the Hurst index on option prices reduces for long-dated options", and indeed it is the regime of long maturity horizons that is considered here. In the numerical simulations in Section 9 we explore further the robustness of the results with respect to the assumption of fast mean reversion and indeed find that the (BS) hedging scheme presented here is robust with respect to the assumption of fast mean reversion.

7. Effective Market Parameters Deriving from ExpfOU. We discuss here the exponential fractional Ornstein-Uhlenbeck process or ExpfOU model. We then define the volatility by $\sigma_t^{\varepsilon} = F(Z_t^{\varepsilon})$ with

$$F(z) = \bar{\sigma} \exp\left(\frac{\omega z}{\sigma_{\rm z}} - \omega^2\right),\tag{7.1}$$

which is such that $\langle F^2 \rangle = \bar{\sigma}^2$. Here, $\omega > 0$ is a fluctuation parameter that measures the typical amplitude of the relative fluctuations of the volatility:

$$\frac{\left\langle F^4 \right\rangle - \left\langle F^2 \right\rangle^2}{\left\langle F^2 \right\rangle^2} = e^{4\omega^2} - 1.$$

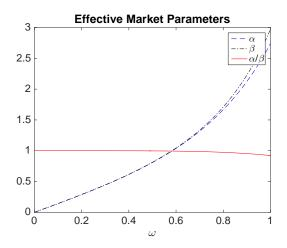


FIG. 7.1. Market parameters α , β in ExpOU case.

We introduce two parameters that summarize the information contained in \mathcal{K} as defined in (3.4) (and the function $\mathcal{C}_{\mathcal{K}}$ defined in terms of \mathcal{K} by (4.11)):

$$\alpha = \frac{\overline{D}}{\overline{\sigma}^3} = \omega e^{-\frac{\omega^2}{2}} \int_0^\infty e^{2\omega^2 \mathcal{C}_{\mathcal{K}}(s,0)} \mathcal{K}(s) ds, \tag{7.2}$$

$$\beta = \frac{\overline{\Gamma}}{\overline{\sigma}^2} = \left(\omega^2 \int_0^\infty \int_0^\infty e^{4\omega^2 \mathcal{C}_{\mathcal{K}}(s,s')} \mathcal{K}(s) \mathcal{K}(s') ds ds'\right)^{1/2}.$$
(7.3)

These two parameters (with $\bar{\sigma}$) are necessary and sufficient to compute the corrected price and hedging cost. In the case of a "classic" ExpOU model with $\mathcal{K}(t) = \sqrt{2} \exp(-t)$ they are given explicitly by:

$$\alpha = e^{-\omega^2/2} \frac{e^{2\omega^2} - 1}{\sqrt{2\omega}}, \qquad \beta = \sqrt{\frac{1}{2}E_1(4\omega^2) - \frac{\gamma}{2} - \ln(2\omega)},$$

with $E_1(z) = \int_z^\infty \frac{e^{-t}}{t} dt$ the exponential integral function and $\gamma \simeq 0.577$ the Euler constant. We plot α and β as function of ω in the ExpOU case in Figure 7.1. Note that $\alpha/\beta \leq 1$ is nearly independent of ω and approximately equal to 1 for $\omega \leq 1$.

8. Hedging Cost Statistics for European Call Options.

8.1. The Call Price and its Delta and their Corrected Versions. In Figure 8.2 we show the normalized call price correction $\bar{\sigma}^2 Q_0^{(1)}/(K\overline{D})$ and in Figure 8.1 we show the Black-Scholes price relative to strike $Q_0^{(0)}/K$ for comparison. Note that for small maturities and moneyness the mean correction is more important. Figure 8.3 corresponds to Figure 8.2 only that we plot the call price correction in terms of a normalized implied volatility correction. In Figure 8.4 we show the delta for the Black-Scholes price and in Figure 8.5 we show the delta for the normalized price correction. If we assume a negative leverage parameter ρ then for short maturities and around the money the Black-Scholes delta at the effective volatility gives an *underhedged* situation in that the delta associated with the price correction is positive. We also see that for short maturities and moneyness the Black-Scholes delta gives an *overhedged* situation.

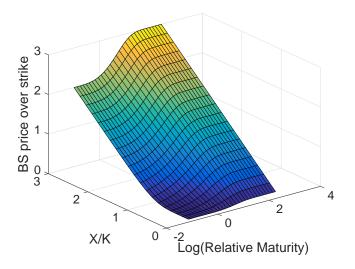


FIG. 8.1. The figure shows the European call option price relative to strike: $Q_0^{(0)}/K$. It is plotted as a function of Log relative maturity, $\log_{10}(\tau) = \log_{10}(T\bar{\sigma}^2)$, and moneyness, $m = X_0/K$. For short maturities we see the call payoff while there is a transition regime to the large maturity limit, the identity, for relative maturity roughly around unity.

8.2. Call Hedging Risk. In Proposition 5.1 we gave the expressions of the means and variances of the hedging costs in the case of a general payoff. The explicit expressions for the normalized functions $g, v, w^{\rm C}$, for ${\rm C} = {\rm H}, {\rm BS}, \tilde{{\rm H}}$, follow from the propositions in Section 5. Here we consider the situation with a European call. Then we can use the results in Appendix C, Eqs. (C.1-C.8), to get explicit expressions for the normalized functions $g, v, w^{\rm C}$.

PROPOSITION 8.1. In the case of a European call option $h(x) = (x - K)^+$ and using the notation in Proposition 5.1, the normalized functions g, v, w^{C} depend on d_{-} and $\theta = t/T$ only:

$$\begin{split} \frac{g(d_{-})}{K} &= -\frac{d_{-}\exp(-d_{-}^{2}/2)}{\sqrt{2\pi}},\\ \frac{v(\theta;d_{-})}{K^{2}} &= \frac{1}{2\pi} \int_{0}^{\theta} \exp\left(-\frac{d_{-}^{2}}{1+s}\right) \frac{ds}{\sqrt{1-s^{2}}},\\ \frac{w^{\mathrm{H}}(\theta;d_{-})}{K^{2}} &= \frac{1}{\pi} \int_{0}^{\theta} \exp\left(-\frac{d_{-}^{2}}{1+s}\right) \frac{(\theta-s)}{(1-s)^{2}} \left[2f_{4}(s,d_{-}) - f_{0}(s)\right] ds - \theta^{2} \frac{d_{-}^{2}\exp(-d_{-}^{2})}{2\pi} \\ w^{\mathrm{BS}}(\theta;d_{-}) &= -v(\theta;d_{-}),\\ \frac{w^{\tilde{\mathrm{H}}}(\theta;d_{-})}{K^{2}} &= \frac{1}{2\pi} \int_{0}^{\theta} \exp\left(-\frac{d_{-}^{2}}{1+s}\right) \frac{1}{(1-s)} \left[f_{4}(s,d_{-}) - f_{0}(s)\right] ds, \end{split}$$

with $f_j, j = 0, 2, 4$ defined in Proposition C.1 and d_-, τ defined by (2.8). It then follows that, as $\varepsilon \to 0$,

$$\operatorname{Var}\left(Y_t^{\mathrm{BS}} \mid \mathcal{F}_0\right) = \varepsilon \left(\frac{\overline{\Gamma}^2}{\overline{\sigma}^2} - \frac{\rho^2 \overline{D}^2}{\overline{\sigma}^4}\right) v(\theta; d_-) = \left(\frac{\Gamma^2}{\overline{\sigma}^2} - \frac{D^2}{\overline{\sigma}^4}\right) v(\theta; d_-),$$

which gives Eq. (2.9). In Figure 8.6 we plot v as a function of normalized maturity and moneyness. We see that v is large for large exercise times and small values of d_{-} .

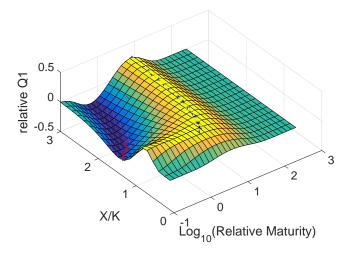


FIG. 8.2. The figure shows the normalized call price correction for the European call option: $\bar{\sigma}^2 Q_0^{(1)}/(K\overline{D}) = -d_- \exp(-d_-^2/2)/\sqrt{2\pi}$. It is plotted as a function of Log relative maturity, $\log_{10}(\tau) = \log_{10}(T\bar{\sigma}^2)$, and moneyness, X_0/K relative to the same domain as in Figure 8.1. We see that the correction is large in the price transition zone and that its maximal value is rather insensitive to the moneyness. We see moreover that when the time to maturity T is large relative to the diffusion time $\bar{\sigma}^{-2}$ then the correction plays a minor role. The red dashed line corresponds to $d_- = 0$, or $\tau = 2 \ln(m)$, so that $Q_0^{(1)} = 0$ (with $m = X_0/K$). The blue and red crosses are asymptotic approximations, in $\ln(m)$, for the partial derivative of $Q_0^{(1)}$ with respect to maturity being zero. The blue crosses in the figure are $\tau = 4 + 4 \ln(m)$, the red crosses are $\tau = \ln^2(m)$.

In Figures 8.7 and 8.8 we show respectively $w^{\rm H}$ and $w^{\tilde{\rm H}}$. In the regime of large exercise times and small values of d_{-} these schemes offer a slight advantage relative to the (HW) scheme in terms of cost variance. Note that at maturity the two schemes (H) and ($\tilde{\rm H}$) have the same cost. Recall, however, that for the scheme (H) it is assumed that the option can be traded at the price $Q^{(0)}$ so the schemes cannot be compared directly other than at maturity when $Q_T^{(1)} = 0$. In Figure 8.9 we show the function g/K which describes the coherent cost correction as a function of d_{-} , we see that this correction is maximal for d_{-} around unity.

8.3. Optimality of Practitioners Scheme. In the context of our modeling the practitioners scheme (BS) has the lowest risk (i.e. cost variance) among the schemes that we have considered (H, HW, BS, \tilde{H}). Here, we show that in fact the practitioners approach is the optimal scheme amongst all DA hedging strategies in the context of a call and for sufficiently small ε .

DEFINITION 8.2. A DA hedging scheme is based on a replication portfolio of value P of the form (2.2) with the number of underlyings a_t being a smooth function of t and X_t .

PROPOSITION 8.3. Let $\mathcal{A}(t,x)$ be a smooth and bounded function. Let $a_t = \mathcal{A}(t,X_t)$ be the number of underlyings in a replication portfolio of value $P(t,X_t)$. Let

$$E_t^* = P(t, X_t) - \int_0^t a_s dX_s$$
(8.1)

be the cost associated to the hedging strategy a_t . Then we have up to terms of order

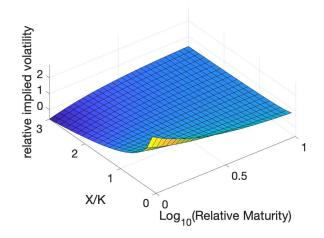


FIG. 8.3. The figure plots the call price correction as in the previous figure however measured in terms of a relative implied volatility correction. That is, let $\bar{\sigma} + \Delta \sigma$ be the implied volatility associated with the price correction, then the figure plots $(\Delta \sigma/\bar{\sigma})(\bar{\sigma}^2/(\sqrt{\epsilon}\rho\bar{D})) = -d_-/\sqrt{\tau}$.

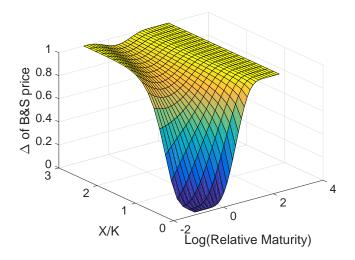


FIG. 8.4. The figure shows the Black-Scholes delta at the effective volatility, that is $\partial_x Q_0^{(0)}$. It is plotted as a function of Log relative maturity, $\log_{10}(T\bar{\sigma}^2)$, and moneyness, X_0/K . For large moneyness or maturity this quantity is close to unity corresponding to holding approximately a unit of the underlying in the replicating portfolio, while for small moneyness and maturity this quantity is close to zero corresponding to holding only cash. By comparing with Figure 8.2 it is seen that the price correction is small when approximately a unit of the underlying is held in the portfolio.

 $o(\varepsilon)$:

$$\mathbb{E}[E_t^* \mid \mathcal{F}_0] = P(0, X_0), \quad \text{Var}(E_t^* \mid \mathcal{F}_0) \ge \text{Var}(E_t^{\text{BS}} \mid \mathcal{F}_0), \quad t \in [0, T].$$
(8.2)

This proposition shows that there is one scheme, the (BS) scheme, that is the asymptotic optimal DA scheme for any exercise time $t \leq T$.

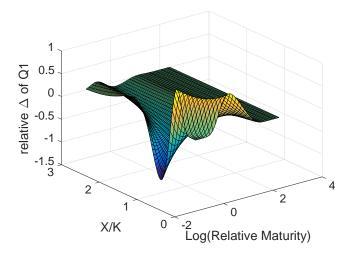


FIG. 8.5. The figure shows the delta of the correction, that is $\bar{\sigma}^2 \partial_x Q_0^{(1)} / \overline{D}$. It is plotted as a function of Log relative maturity, $\log_{10}(T\bar{\sigma}^2)$, and moneyness, X_0/K . We remark that far out of the money and for small maturities, moreover, with $\rho < 0$, the correction to the price gives a negative correction to the number of underlyings held in the portfolio in the (HW) case. These corrections to the portfolio weights will be of order $O(\sqrt{\varepsilon})$ in our regime.

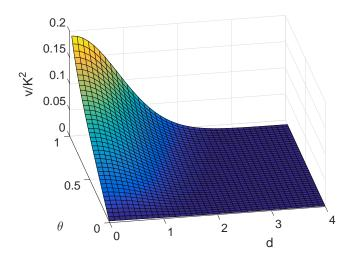


FIG. 8.6. The figure shows the hedging cost variance function $v(\theta; d_{-})/K^2$.

Proof. We write the cost as

$$E_t^* = P(t, X_t) - \int_0^t \delta^{\rm HW}(s, X_s) dX_s + \int_0^t \left(\delta^{\rm HW}(s, X_s) - a_s \right) dX_s.$$

We first address the most interesting case consistent with the regime addressed here, that is, the case when $\mathcal{A}(t, x) - \partial_x Q_t^{(0)}(x)$ is of order $\sqrt{\varepsilon}$:

$$\mathcal{A}(t,x) = \partial_x Q_t^{(0)}(x) + \sqrt{\varepsilon} \mathcal{A}_1(t,x).$$
27

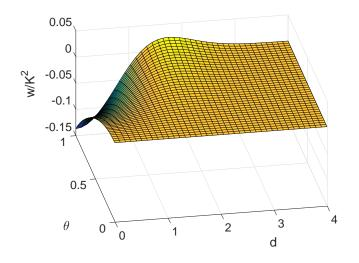


FIG. 8.7. The figure shows the hedging cost variance function $w^{\rm H}(\theta;d_{-})/K^2.$

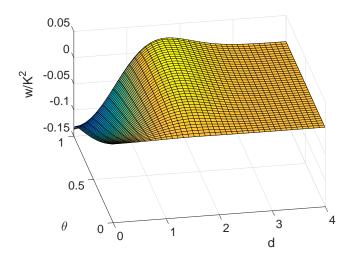


FIG. 8.8. The figure shows the hedging cost variance function $w^{\tilde{H}}(\theta; d_{-})/K^2$.

Then

$$E_t^* = P(0, X_0) + N_t^{(1)} + \check{N}_t + o(\sqrt{\varepsilon}),$$

with (using Eq. (5.47))

$$\check{N}_t = \sqrt{\varepsilon} \int_0^t \check{\mathcal{A}}_s(X_s) \sigma_s^{\varepsilon} dW_s^*, \qquad \check{\mathcal{A}}_s(x) = \left(\rho Q_s^{(1)}(x) - \mathcal{A}_1(s, x)\right) x.$$

The two martingales $N^{(1)}$ and \check{N} have amplitudes of order $\sqrt{\varepsilon}$. Using Eq. (A.14) we

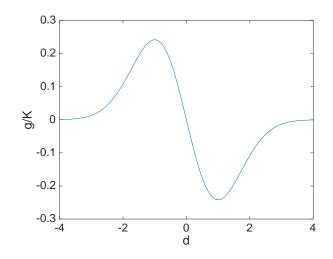


FIG. 8.9. The figure shows the coherent cost correction function $g(d_{-})/K$.

 get

$$\mathbb{E}\left[(N_t^{(1)})^2 \mid \mathcal{F}_0\right] = \mathbb{E}\left[\int_0^t (x^2 \partial_x^2 Q_s^{(0)}) (X_s)^2 (\vartheta_s^\varepsilon)^2 ds \mid \mathcal{F}_0\right]$$
$$= \varepsilon \overline{\Gamma}^2 \mathbb{E}\left[\int_0^t (x^2 \partial_x^2 Q_s^{(0)}) (X_s)^2 ds \mid \mathcal{F}_0\right] + o(\varepsilon),$$

in the sense that

$$\lim_{\varepsilon \to 0} \mathbb{E}\left[\left| \varepsilon^{-1} \mathbb{E}\left[(N_t^{(1)})^2 \mid \mathcal{F}_0 \right] - \overline{\Gamma}^2 \mathbb{E}\left[\int_0^t (x^2 \partial_x^2 Q_s^{(0)}) (X_s)^2 ds \mid \mathcal{F}_0 \right] \right| \right] = 0.$$

Similarly, using Eqs. (A.13) and (A.19),

$$\mathbb{E}\left[(\check{N}_{t})^{2} \mid \mathcal{F}_{0}\right] = \varepsilon \mathbb{E}\left[\int_{0}^{t} \check{\mathcal{A}}_{s}(X_{s})^{2} (\sigma_{s}^{\varepsilon})^{2} ds \mid \mathcal{F}_{0}\right]$$
$$= \varepsilon \bar{\sigma}^{2} \mathbb{E}\left[\int_{0}^{t} \check{\mathcal{A}}_{s}(X_{s})^{2} ds \mid \mathcal{F}_{0}\right] + o(\varepsilon),$$
$$\mathbb{E}\left[N_{t}^{(1)}\check{N}_{t} \mid \mathcal{F}_{0}\right] = \sqrt{\varepsilon} \rho \mathbb{E}\left[\int_{0}^{t} \left((x^{2} \partial_{x}^{2} Q_{s}^{(0)})\check{\mathcal{A}}_{s}\right)(X_{s}) \sigma_{s}^{\varepsilon} \partial_{s}^{\varepsilon} ds \mid \mathcal{F}_{0}\right]$$
$$= \varepsilon \rho \overline{D} \mathbb{E}\left[\int_{0}^{t} \left((x^{2} \partial_{x}^{2} Q_{s}^{(0)})\check{\mathcal{A}}_{s}\right)(X_{s}) ds \mid \mathcal{F}_{0}\right] + o(\varepsilon).$$

Therefore, we find to leading order

$$\check{\rho}_t = \operatorname{Corr}\left(N_t^{(1)}, \check{N}_t \mid \mathcal{F}_0\right) = \frac{\rho \overline{D} \mathbb{E}\left[\int_0^t \left((x^2 \partial_x^2 Q_s^{(0)}) \check{\mathcal{A}}_s\right) (X_s) ds \mid \mathcal{F}_0\right]}{\bar{\sigma} \overline{\Gamma} \sqrt{\mathbb{E}\left[\int_0^t (x^2 \partial_x^2 Q_s^{(0)}) (X_s)^2 ds \mid \mathcal{F}_0\right]} \mathbb{E}\left[\int_0^t \check{\mathcal{A}}_s (X_s)^2 ds \mid \mathcal{F}_0\right]},$$

so that by Cauchy-Schwarz inequality $\left|\check{\rho}_t\right|\leq\overline{\rho},$ where

$$\overline{\rho} = \frac{\rho \overline{D}}{\overline{\sigma} \overline{\Gamma}} = \frac{D}{\overline{\sigma} \Gamma}.$$
(8.3)

Thus, using Proposition 8.1 and denoting

$$\alpha_t = \sqrt{\frac{\operatorname{Var}(\check{N}_t \mid \mathcal{F}_0)}{\operatorname{Var}(N_t^{(1)} \mid \mathcal{F}_0)}}$$

we have

$$\operatorname{Var}(E_t^* \mid \mathcal{F}_0) = \operatorname{Var}(N_t^{(1)} \mid \mathcal{F}_0) (1 + 2\check{\rho}_t \alpha_t + \alpha_t^2) \ge \operatorname{Var}(N_t^{(1)} \mid \mathcal{F}_0) (1 - 2\overline{\rho}\alpha_t + \alpha_t^2)$$
$$\ge \operatorname{Var}(N_t^{(1)} \mid \mathcal{F}_0) (1 - \overline{\rho}^2) = \operatorname{Var}(E_t^{\mathrm{BS}} \mid \mathcal{F}_0),$$

which proves the desired result.

If we assume that $\mathcal{A}(t, x) - \partial_x Q_t^{(0)}(x)$ is smaller than $\sqrt{\varepsilon}$, then we easily find that $E_t^* = P(0, X_0) + N_t^{(1)} + o(\sqrt{\varepsilon})$, and therefore $\operatorname{Var}(E_t^* \mid \mathcal{F}_0) = \operatorname{Var}(N_t^{(1)} \mid \mathcal{F}_0)$ up to terms of order $o(\varepsilon)$.

If we assume that $\mathcal{A}(t,x) - \partial_x Q_t^{(0)}(x)$ is larger than $\sqrt{\varepsilon}$:

$$\mathcal{A}(t,x) = \partial_x Q_t^{(0)}(x) + \varepsilon^p \mathcal{A}_1(t,x),$$

with $p \in [0, 1/2)$, then

$$E_t^* = P(0, X_0) + \hat{N}_t + o(\varepsilon^p),$$

with

$$\hat{N}_t = \varepsilon^p \int_0^t \hat{\mathcal{A}}_s(X_s) \sigma_s^{\varepsilon} dW_s^*, \qquad \hat{\mathcal{A}}_s(x) = -\mathcal{A}_1(s, x) x.$$

We then have

$$\mathbb{E}\big[(N_t^{(1)})^2 \mid \mathcal{F}_0\big] = O(\varepsilon), \qquad \mathbb{E}\big[(\hat{N}_t)^2 \mid \mathcal{F}_0\big] = \bar{\sigma}^2 \varepsilon^{2p} \mathbb{E}\Big[\int_0^t \hat{\mathcal{A}}_s(X_s)^2 ds \mid \mathcal{F}_0\Big](1+o(1)),$$

which shows that

$$\operatorname{Var}(E_t^* \mid \mathcal{F}_0) = \operatorname{Var}(\hat{N}_t \mid \mathcal{F}_0)(1 + o(1)) \gg \operatorname{Var}(N_t^{(1)} \mid \mathcal{F}_0) \ge \operatorname{Var}(E_t^{\mathrm{BS}} \mid \mathcal{F}_0)$$

For completeness (and to prove the last inequality in (2.9)), we also remark that, by using Eq. (6.1) and Lemma A.6, we have

$$|\overline{\rho}| = \frac{|\rho|}{\overline{\sigma}} \lim_{\varepsilon \to 0} \frac{\mathbb{E}\left[\vartheta_t^{\varepsilon} \sigma_t^{\varepsilon}\right]}{\sqrt{\mathbb{E}\left[(\vartheta_t^{\varepsilon})^2\right]}} \le |\rho| \frac{1}{\overline{\sigma}} \lim_{\varepsilon \to 0} \sqrt{\mathbb{E}\left[(\sigma_t^{\varepsilon})^2\right]} = |\rho|$$

9. Numerical Illustration and Robustness. We illustrate the performance of the different hedging schemes numerically. We consider the case of a European call. Recall that we here define the implied volatility by $\sigma(t, x)$ solving

$$P(t,x) = Q^{(0)}(t,x;\sigma(t,x))$$
(9.1)

where P(t, x) is the corrected price:

$$P(t,x) = Q^{(0)}(t,x;\bar{\sigma}) + D(T-t) \left(x \partial_x (x^2 \partial_x^2) \right) Q^{(0)}(t,x;\bar{\sigma}),$$
(9.2)
30

and where $\bar{\sigma}$ is the historical volatility and $Q^{(0)}$ is the standard Black-Scholes price.

In the call case the hedging deltas are explicitly given by

-The "historical" (H) delta:

$$\delta^{\mathrm{H}}(t,x) = \partial_x Q^{(0)}(t,x;\bar{\sigma}) = \mathcal{N}(d_+), \qquad (9.3)$$

for ${\mathcal N}$ the cumulative normal distribution.

– The Black-Scholes (BS) or practitioners delta:

$$\delta^{\rm BS}(t,x) = \partial_x Q^{(0)}(t,x;\sigma)|_{\sigma=\sigma(t,x)} = \delta^{\rm H}(t,x) + \mathcal{D}\frac{d_-^2 \exp(-d_-^2/2)}{x\sqrt{\tau}},\qquad(9.4)$$

for \mathcal{D} the hedging parameter which in terms of the underlying parameters has the representation:

$$\mathcal{D} = \frac{\sqrt{\varepsilon}\rho DK}{\sqrt{2\pi}\bar{\sigma}^2},\tag{9.5}$$

and with notation:

$$d_{\pm} = \frac{\log(X_0/K)}{\sqrt{\tau}} \pm \frac{\sqrt{\tau}}{2}, \qquad \tau = \bar{\sigma}^2(T-t).$$

-The Hull-White (HW) delta:

$$\delta^{\rm HW}(t,x) = \partial_x P(t,x) = \delta^{\rm H}(t,x) + \mathcal{D}\frac{(d_-^2 - 1)\exp(-d_-^2/2)}{x\sqrt{\tau}},$$
(9.6)

with \mathcal{D} defined as in Eq. (9.5).

The model for the underlying and the volatility is the expfOU model introduced in Section 7:

$$dX_t = X_t \sigma_t^{\varepsilon} dW_t^*, \qquad \sigma_t^{\varepsilon} = \bar{\sigma} \exp\left(\frac{\omega Z_t^{\varepsilon}}{\sigma_z} - \omega^2\right)$$

for Z_t^{ε} a fractional Ornstein-Uhlenbeck process with rate of mean reversion ε and Hurst parameter H, that is, a scaled Gaussian process with representation

$$Z_t^{\varepsilon} = \sigma_{\rm z} \int_{-\infty}^t \mathcal{K}^{\varepsilon}(t-s) dW_s$$

where W_t, W_t^* are standard Brownian motions with correlation coefficient ρ under the historical measure and where the kernel $\mathcal{K}^{\varepsilon}$ is discussed in Section 3. Recall that here we assume that the drift in the price is vanishingly small so that the price is a martingale under the historical measure.

The hedging cost with the volatility fluctuations is:

$$E_T^{\mathcal{C}} = h(X_T) - \int_0^T \delta^{\mathcal{C}}(s, X_s) dX_s, \quad \mathcal{C} = \mathcal{H}, \mathcal{BS}, \mathcal{HW}$$

We simulate many independent price trajectories $(X_s)_{0 \le s \le T}$ using a spectral approach and compute the associated hedging costs. We then define the relative risk in the hedging cost by:

$$C^{\rm C}(T, x_0) = \frac{St.Dev[E_T^{\rm C}]}{Q^{(0)}(T, x_0; \bar{\sigma})},$$
(9.7)
31

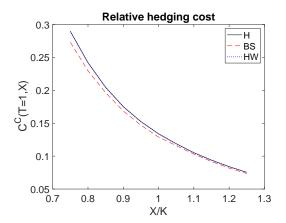


FIG. 9.1. The figure shows the relative hedging cost uncertainty defined in Eq. (9.7). The solid, dashed and dotted lines correspond to the (H), (BS) and (HW) schemes respectively. For all considered values of the moneyness the (BS) scheme has the smallest risk. The figure corresponds to a rapidly mean reverting and Markovian volatility factor: H = 1/2 and $\varepsilon = .05$. The hedging parameter is optimized so as to minimize the mean cost uncertainty over moneyness and realizations for the (BS) scheme ($\mathcal{D} = -.010$), respectively the (HW) scheme ($\mathcal{D} = -.005$). The theoretical parameter in Eq. (9.5) is $\mathcal{D} = -.014$ (this theoretical value derives from the classic delta definitions in the fast mean reversion regime and is not optimized with respect to hedging risk).

where the standard deviation is with respect to the simulated paths. The approach to calibration we take here is that we assume that historical price paths are available and we choose the hedging parameter \mathcal{D} as the one that minimizes (BS) hedging risk (to evaluate the risk of the (BS) hedging cost) or the one that minimizes the (HW) hedging risk (to evaluate the risk of the (HW) hedging cost).

In Figure 9.1 we show the hedging cost risk as a function of moneyness parameter x/K with K the call strike. We use the parameters T = 1, $\varepsilon = .05$, $\bar{\sigma} = .5$, $\omega = .5$, and $\rho = -.5$. Thus we consider a rapidly mean reverting volatility factor and a strong leverage. Note that indeed the (BS) scheme is the optimal approach for all considered values of the moneyness, while the (HW) scheme performs approximately as the (H) scheme.

Figure 9.2 corresponds to Figure 9.1 only that $\varepsilon = 1$ so that we are not in the rapidly mean reverting regime. All schemes are then associated with approximately the same risk. Thus, even though we use the (BS) hedging scheme outside of its regime of optimality it performs as well as the classic (H) scheme.

Figures 9.3 and 9.4 correspond to Figures 9.1 and 9.2 only that here H = .1, which means that we consider a rough volatility regime. It is interesting to note that the reduction of the hedging cost uncertainty by the (BS) scheme is larger than in the classic Markovian case (Figure 9.3). It is all the more advantageous to use the (BS) scheme as the volatility is rougher. This advantage is still noticeable even when $\varepsilon = 1$ (Figure 9.4).

10. Conclusions. Classic price replicating delta hedging strategies are important in hedging practice. We present here a novel analysis of the extra hedging cost associated with such schemes that follows from a stochastic volatility situation and thus an incomplete market context. We model the volatility as a stationary stochastic process that is rapidly mean-reverting relative to the diffusion time of the underlying. Specifically, the volatility is a smooth function of a Volterra type Gaussian process

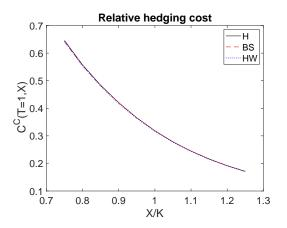


FIG. 9.2. The figure shows the relative hedging cost uncertainty defined in Eq. (9.7). The solid, dashed and dotted lines correspond to the (H), (BS) and (HW) schemes respectively. The hedging cost is almost identical for the 3 hedging schemes. The figure corresponds to a slowly mean reverting and Markovian volatility factor: H = 1/2 and $\varepsilon = 1$. The hedging parameter is optimized as in Figure 9.1.

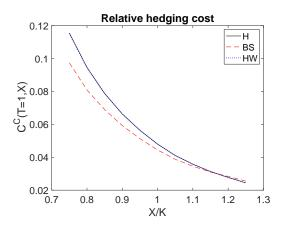


FIG. 9.3. The figure shows the relative hedging cost uncertainty defined in Eq. (9.7). The solid, dashed and dotted lines correspond to the (H), (BS) and (HW) schemes respectively. For all considered values of the moneyness the (BS) scheme has the smallest risk and the relative gain is larger than in the Markovian case illustrated in Figure 9.1. The figure corresponds to a rapidly mean reverting and non-Markovian volatility factor: H = .1 and $\varepsilon = .05$. The hedging parameter is optimized as in Figure 9.1.

(an integral of a standard Brownian motion with respect to a deterministic integral kernel). We incorporate leverage in our modeling so that the Brownian motion driving the volatility is correlated with the Brownian motion driving the underlying.

In this context we identify the correction to the price that is produced by the stochastic volatility. The two market parameters that determine this correction are the *effective volatility* or root mean square volatility and a *market pricing parameter*. The hedging cost incurred due to the stochastic nature of the volatility is characterized by a Vega risk martingale. The amplitude of this martingale is proportional to a *market risk parameter* that needs to be calibrated to the market in order to quantify the hedging cost (mean and variance). This market risk parameter cannot be identified

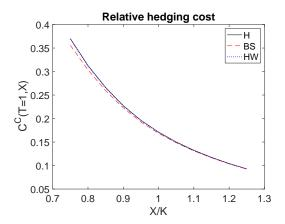


FIG. 9.4. The figure shows the relative hedging cost uncertainty defined in Eq. (9.7). The solid, dashed and dotted lines correspond to the (H), (BS) and (HW) schemes respectively. We can still observe that the (BS) scheme is optimal. The figure corresponds to a slowly mean reverting rough volatility factor: H = .1 and $\varepsilon = 1$. The hedging parameter is optimized as in Figure 9.1.

from the implied volatility skew.

We consider specifically hedging of a European call option and then we get explicit expressions for the hedging cost. We consider a large class of hedging schemes that we call dynamic asset (DA) based hedging schemes which are based on replicating portfolios made of some number of underlyings and some amount in the bank account. so that the class in particular contains all delta hedging strategies. We find that in this class the optimal scheme is the (BS) scheme, where the delta is the Black-Scholes delta when evaluated at the implied volatility, the so-called "practitioners delta". All the hedging schemes that we consider can be implemented without knowledge of the market risk parameter, only the quantitative evaluation of the hedging cost requires the knowledge of the market risk parameter. In the case of no leverage, the market pricing parameter referred to above is zero, all schemes coincide, and the hedging cost is determined by the Vega risk martingale. For general leverage and for each choice of delta we identify the *hedging risk surface* which characterizes the variance of the cost. Monte Carlo simulations make it possible to assess the performances of the hedging schemes, in particular the optimal (BS) scheme. They reveal that the performance gain obtained when using the (BS) scheme is larger for rough volatility factors than with classic Markovian volatility factors. A second observation that follows from this study is that the (BS) scheme is robust with respect to the assumption of rapid mean reversion. It is robust in the sense that it performs as good as the delta of the Black-Scholes price at the historical volatility or other (DA) strategies when the mean reversion time is of the same order as the time to maturity.

Note that we have assumed a smooth and bounded payoff in the proofs of our results, although the formulas can be applied with a more general payoff. The proofs for nonsmooth payoff functions are more involved than the corresponding ones dedicated to pricing as presented in [14], they should involve a payoff regularization scheme and they will be presented elsewhere.

Finally, we remark that we have considered a simplified market situation. In order to capture a more general market context other effects, like transaction cost, discreteness, market price of volatility risk and non-zero interest rate and price drift need to be taken into account. Here, we wanted to characterize in a rigorous way the effect of market incompleteness in the simple albeit practically important context of delta hedging schemes leaving for future work more sophisticated hedging schemes incorporating in particular other derivatives [4].

Acknowledgements. This research has been supported in part by Centre Cournot, Fondation Cournot, and Université Paris Saclay (chaire d'Alembert).

Appendix A. Effective Market Lemmas.

We denote

$$G(z) = \frac{1}{2} \left(F(z)^2 - \overline{\sigma}^2 \right). \tag{A.1}$$

The random term ϕ_t^{ε} defined by (5.18) has the form

$$\phi_t^{\varepsilon} = \mathbb{E}\Big[\int_t^T G(Z_s^{\varepsilon})ds \mid \mathcal{F}_t\Big].$$
(A.2)

The martingale ψ_t^{ε} defined by (5.15) has the form

$$\psi_t^{\varepsilon} = \mathbb{E}\Big[\int_0^T G(Z_s^{\varepsilon})ds \mid \mathcal{F}_t\Big].$$
(A.3)

LEMMA A.1. For any smooth function f with bounded derivative, we have

$$\operatorname{Var}\left(\mathbb{E}\left[f(Z_t^{\varepsilon})|\mathcal{F}_0\right]\right) \le \|f'\|_{\infty}^2 (\sigma_{t,\infty}^{\varepsilon})^2, \tag{A.4}$$

where we have defined for any $0 \le t \le s \le \infty$:

$$(\sigma_{t,s}^{\varepsilon})^2 = \sigma_z^2 \int_t^s \mathcal{K}^{\varepsilon}(u)^2 du.$$
(A.5)

Proof. The conditional distribution of Z_t^{ε} given \mathcal{F}_0 is Gaussian with mean

$$\mathbb{E}\left[Z_t^{\varepsilon}|\mathcal{F}_0\right] = \sigma_z \int_{-\infty}^0 \mathcal{K}^{\varepsilon}(t-u) dW_u \tag{A.6}$$

and variance

$$\operatorname{Var}\left(Z_t^{\varepsilon} \mid \mathcal{F}_0\right) = (\sigma_{0,t}^{\varepsilon})^2 = \sigma_{\mathrm{z}}^2 \int_0^t \mathcal{K}^{\varepsilon}(u)^2 du.$$
(A.7)

Therefore

$$\operatorname{Var}\left(\mathbb{E}\left[f(Z_t^{\varepsilon}) \mid \mathcal{F}_0\right]\right) = \operatorname{Var}\left(\int_{\mathbb{R}} f\left(\mathbb{E}\left[Z_t^{\varepsilon} \mid \mathcal{F}_0\right] + \sigma_{0,t}^{\varepsilon}z\right)p(z)dz\right)$$

where p(z) is the pdf of the standard normal distribution. By (A.6) the random variable $\mathbb{E}[Z_t^{\varepsilon} | \mathcal{F}_0]$ is Gaussian with mean zero and variance $(\sigma_{t,\infty}^{\varepsilon})^2$ so that

$$\begin{aligned} \operatorname{Var}\left(\mathbb{E}\left[f(Z_{t}^{\varepsilon}) \mid \mathcal{F}_{0}\right]\right) &= \frac{1}{2} \int_{\mathbb{R}} \int_{\mathbb{R}} dz dz' p(z) p(z') \int_{\mathbb{R}} \int_{\mathbb{R}} du du' p(u) p(u') \\ &\times \left[f\left(\sigma_{t,\infty}^{\varepsilon} u + \sigma_{0,t}^{\varepsilon} z\right) - f\left(\sigma_{t,\infty}^{\varepsilon} u' + \sigma_{0,t}^{\varepsilon} z\right)\right] \\ &\times \left[f\left(\sigma_{t,\infty}^{\varepsilon} u + \sigma_{0,t}^{\varepsilon} z'\right) - f\left(\sigma_{t,\infty}^{\varepsilon} u' + \sigma_{0,t}^{\varepsilon} z'\right)\right] \\ &\leq \|f'\|_{\infty}^{2} (\sigma_{t,\infty}^{\varepsilon})^{2} \frac{1}{2} \int_{\mathbb{R}} \int_{\mathbb{R}} du du' p(u) p(u') (u - u')^{2} \\ &= \|f'\|_{\infty}^{2} (\sigma_{t,\infty}^{\varepsilon})^{2}, \end{aligned}$$

which is the desired result. \square

LEMMA A.2. For any $t \leq T$, ϕ_t^{ε} is a zero-mean random variable with standard deviation of order $\varepsilon^{(d-\frac{1}{2})\wedge 1}$:

$$\sup_{\varepsilon \in (0,1]} \sup_{t \in [0,T]} \varepsilon^{(2d-1) \wedge 2} \mathbb{E}[(\phi_t^{\varepsilon})^2] < \infty,$$
(A.8)

where d is defined in (3.5).

Proof. For $t \in [0, T]$ the second moment of ϕ_t^{ε} is:

$$\mathbb{E}\left[(\phi_t^{\varepsilon})^2\right] = \mathbb{E}\left[\mathbb{E}\left[\int_t^T G(Z_s^{\varepsilon})ds \mid \mathcal{F}_t\right]^2\right]$$
$$= \int_0^{T-t} ds \int_0^{T-t} ds' \operatorname{Cov}\left(\mathbb{E}\left[G(Z_s^{\varepsilon}) \mid \mathcal{F}_0\right], \mathbb{E}\left[G(Z_{s'}^{\varepsilon}) \mid \mathcal{F}_0\right]\right).$$

We have by Lemma A.1

$$\mathbb{E}\left[(\phi_t^{\varepsilon})^2\right] \le \left(\int_0^{T-t} ds \left(\operatorname{Var}\left(\mathbb{E}\left[G(Z_s^{\varepsilon}) \mid \mathcal{F}_0\right]\right)\right)^{1/2}\right)^2 \le \|G'\|_{\infty}^2 \left(\int_0^{T-t} ds \sigma_{s,\infty}^{\varepsilon}\right)^2.$$

In view of Lemma A.10 we then have

$$\mathbb{E}\big[(\phi_t^{\varepsilon})^2\big] \le C_T \big(\varepsilon + \varepsilon^{d-\frac{1}{2}}\big)^2 \le 4C_T \varepsilon^{(2d-1)\wedge 2}$$

uniformly in $t \leq T$ and $\varepsilon \in (0, 1]$ for some constant C_T .

LEMMA A.3. Let Y_t be a bounded adapted process, we have

$$\lim_{\varepsilon \to 0} \varepsilon^{-1/2} \sup_{t \in [0,T]} \mathbb{E} \left[\left| \int_0^t Y_s \phi_s^\varepsilon dW_s^* \right|^2 \mid \mathcal{F}_0 \right]^{1/2} = 0.$$
(A.9)

Proof. We have by the Itô isometry

$$\mathbb{E}\left[\left|\int_{0}^{t} Y_{s} \phi_{s}^{\varepsilon} dW_{s}^{*}\right|^{2} \mid \mathcal{F}_{0}\right] = \mathbb{E}\left[\int_{0}^{t} \left|Y_{s} \phi_{s}^{\varepsilon}\right|^{2} ds \mid \mathcal{F}_{0}\right],$$

and the result then follows from Lemma A.2 noting that we consider the case d > 1.

We next present a result regarding the quadratic variation of $\psi^{\varepsilon}.$

LEMMA A.4. $(\psi_t^{\varepsilon})_{t \in [0,T]}$ is a square-integrable martingale and

$$d \langle \psi^{\varepsilon}, W \rangle_{t} = \vartheta^{\varepsilon}_{t} dt, \qquad d \langle \psi^{\varepsilon}, \psi^{\varepsilon} \rangle_{t} = (\vartheta^{\varepsilon}_{t})^{2} dt,$$
(A.10)

with

$$\vartheta_t^{\varepsilon} = \sigma_{\mathbf{z}} \int_t^T \mathbb{E} \big[G'(Z_s^{\varepsilon}) \mid \mathcal{F}_t \big] \mathcal{K}^{\varepsilon}(s-t) ds.$$
 (A.11)

An alternative expression of $\vartheta_t^{\varepsilon}$ is given in (A.12).

Proof. This follows from [16, Lemma B.1] and its proof. For t < s, the conditional distribution of Z_s^{ε} given \mathcal{F}_t is Gaussian with mean

$$\mathbb{E}\left[Z_s^{\varepsilon} \mid \mathcal{F}_t\right] = \sigma_z \int_{-\infty}^t \mathcal{K}^{\varepsilon}(s-u) dW_u$$
36

and deterministic variance given by

$$\operatorname{Var}(Z_s^{\varepsilon} \mid \mathcal{F}_t) = (\sigma_{0,s-t}^{\varepsilon})^2,$$

where $\sigma_{s,t}^{\varepsilon}$ is defined by (A.5). Therefore we have

$$\mathbb{E}\big[G(Z_s^{\varepsilon}) \mid \mathcal{F}_t\big] = \int_{\mathbb{R}} G\Big(\sigma_z \int_{-\infty}^t \mathcal{K}^{\varepsilon}(s-u)dW_u + \sigma_{0,s-t}^{\varepsilon}z\Big)p(z)dz,$$

where p(z) is the pdf of the standard normal distribution. As a random process in t it is a continuous martingale. By Itô's formula, for any t < s:

$$\begin{split} \mathbb{E}\big[G(Z_s^{\varepsilon}) \mid \mathcal{F}_t\big] &= \int_{\mathbb{R}} G\Big(\sigma_z \int_{-\infty}^0 \mathcal{K}^{\varepsilon}(s-v) dW_v + \sigma_{0,s}^{\varepsilon} z\Big) p(z) dz \\ &+ \int_0^t \int_{\mathbb{R}} G'\Big(\sigma_z \int_{-\infty}^u \mathcal{K}^{\varepsilon}(s-v) dW_v + \sigma_{0,s-u}^{\varepsilon} z\Big) z p(z) dz \partial_u \sigma_{0,s-u}^{\varepsilon} du \\ &+ \sigma_z \int_0^t \int_{\mathbb{R}} G'\Big(\sigma_z \int_{-\infty}^u \mathcal{K}^{\varepsilon}(s-v) dW_v + \sigma_{0,s-u}^{\varepsilon} z\Big) p(z) dz \mathcal{K}^{\varepsilon}(s-u) dW_u \\ &+ \frac{\sigma_z^2}{2} \int_0^t \int_{\mathbb{R}} G''\Big(\sigma_z \int_{-\infty}^u \mathcal{K}^{\varepsilon}(s-v) dW_v + \sigma_{0,s-u}^{\varepsilon} z\Big) p(z) dz \mathcal{K}^{\varepsilon}(s-u)^2 du. \end{split}$$

Note that we have from Eq. (A.5) that

$$2\sigma_{0,s-u}^{\varepsilon}\partial_u\sigma_{0,s-u}^{\varepsilon} = -\partial_s(\sigma_{0,s-u}^{\varepsilon})^2 = -\sigma_z^2\mathcal{K}^{\varepsilon}(s-u)^2.$$

The martingale representation then follows explicitly via integration by parts (with respect to z, using $zp(z) = -\partial_z p(z)$):

$$\mathbb{E}\Big[G(Z_s^{\varepsilon}) \mid \mathcal{F}_t\Big] = \int_{\mathbb{R}} G\Big(\sigma_z \int_{-\infty}^0 \mathcal{K}^{\varepsilon}(s-v) dW_v + \sigma_{0,s}^{\varepsilon} z\Big) p(z) dz \\ + \sigma_z \int_0^t \int_{\mathbb{R}} G'\Big(\sigma_z \int_{-\infty}^u \mathcal{K}^{\varepsilon}(s-v) dW_v + \sigma_{0,s-u}^{\varepsilon} z\Big) p(z) dz \mathcal{K}^{\varepsilon}(s-u) dW_u.$$

We also have

$$\begin{split} G(Z_s^{\varepsilon}) &= G\Big(\sigma_z \int_{-\infty}^s \mathcal{K}^{\varepsilon}(s-v) dW_v\Big) \\ &= \int_{\mathbb{R}} G\Big(\sigma_z \int_{-\infty}^u \mathcal{K}^{\varepsilon}(s-v) dW_v + \sigma_{0,s-u}^{\varepsilon} z\Big) p(z) dz \mid_{u=s} \\ &= \int_{\mathbb{R}} G\Big(\sigma_z \int_{-\infty}^0 \mathcal{K}^{\varepsilon}(s-v) dW_v + \sigma_{0,s-u}^{\varepsilon} z\Big) p(z) dz \partial_u \sigma_{0,s-u}^{\varepsilon} du \\ &+ \int_0^s \int_{\mathbb{R}} G'\Big(\sigma_z \int_{-\infty}^u \mathcal{K}^{\varepsilon}(s-v) dW_v + \sigma_{0,s-u}^{\varepsilon} z\Big) p(z) dz \partial_u \sigma_{0,s-u}^{\varepsilon} du \\ &+ \sigma_z \int_0^s \int_{\mathbb{R}} G'\Big(\sigma_z \int_{-\infty}^u \mathcal{K}^{\varepsilon}(s-v) dW_v + \sigma_{0,s-u}^{\varepsilon} z\Big) p(z) dz \mathcal{K}^{\varepsilon}(s-u) dW_u \\ &+ \frac{\sigma_z^2}{2} \int_0^s \int_{\mathbb{R}} G''\Big(\sigma_z \int_{-\infty}^u \mathcal{K}^{\varepsilon}(s-v) dW_v + \sigma_{0,s-u}^{\varepsilon} z\Big) p(z) dz \mathcal{K}^{\varepsilon}(s-u)^2 du \\ &= \int_{\mathbb{R}} G\Big(\sigma_z \int_{-\infty}^0 \mathcal{K}^{\varepsilon}(s-v) dW_v + \sigma_{0,s-u}^{\varepsilon} z\Big) p(z) dz \mathcal{K}^{\varepsilon}(s-u) dW_u. \\ &+ \sigma_z \int_0^s \int_{\mathbb{R}} G'\Big(\sigma_z \int_{-\infty}^u \mathcal{K}^{\varepsilon}(s-v) dW_v + \sigma_{0,s-u}^{\varepsilon} z\Big) p(z) dz \mathcal{K}^{\varepsilon}(s-u) dW_u. \end{split}$$

Therefore

$$\begin{split} \psi_t^{\varepsilon} &= \int_0^t G(Z_s^{\varepsilon}) ds + \int_t^T \mathbb{E} \big[G(Z_s^{\varepsilon}) \mid \mathcal{F}_t \big] ds \\ &= \Big[\int_{\mathbb{R}} \int_0^T G \Big(\sigma_z \int_{-\infty}^0 \mathcal{K}^{\varepsilon} (s-v) dW_v + \sigma_{0,s}^{\varepsilon} z \Big) ds p(z) dz \Big] \\ &+ \sigma_z \int_0^t \Big[\int_u^T \int_{\mathbb{R}} G' \Big(\sigma_z \int_{-\infty}^u \mathcal{K}^{\varepsilon} (s-v) dW_v + \sigma_{0,s-u}^{\varepsilon} z \Big) p(z) dz \mathcal{K}^{\varepsilon} (s-u) ds \Big] dW_u. \end{split}$$

This gives (A.10) with

$$\vartheta_t^{\varepsilon} = \sigma_z \int_t^T \int_{\mathbb{R}} G' \Big(\sigma_z \int_{-\infty}^t \mathcal{K}^{\varepsilon}(s-v) dW_v + \sigma_{0,s-t}^{\varepsilon} z \Big) p(z) dz \mathcal{K}^{\varepsilon}(s-t) ds,$$
(A.12)

which can also be written as stated in the Lemma. \square

LEMMA A.5. Let Y_t be a bounded adapted process. Then we have

$$\sup_{\varepsilon \in (0,1]} \varepsilon^{-1/2} \sup_{t \in [0,T]} \mathbb{E} \left[\left| \int_0^t Y_s d\psi_s^{\varepsilon} \right|^2 |\mathcal{F}_0| \right]^{1/2} < \infty.$$

Proof. There exists $\tilde{K} < \infty$ such that, for $t \in (0, T)$,

$$\mathbb{E}\left[\left|\int_{0}^{t} Y_{s} d\psi_{s}^{\varepsilon}\right|^{2} \mid \mathcal{F}_{0}\right] \leq \tilde{K} \mathbb{E}\left[\left\langle \psi^{\varepsilon}, \psi^{\varepsilon} \right\rangle_{T} - \left\langle \psi^{\varepsilon}, \psi^{\varepsilon} \right\rangle_{0} \mid \mathcal{F}_{0}\right],$$

and the result follows from (A.10) and (5.20). \Box

LEMMA A.6. Let f(t, x) be smooth bounded and with bounded derivatives and let X_t be defined by Eq. (3.1). Then for any $t \in [0,T]$ we have

$$\lim_{\varepsilon \to 0} \mathbb{E}\left[\left(\int_0^t f(s, X_s) \left(\varepsilon^{-1/2} \sigma_s^{\varepsilon} \vartheta_s^{\varepsilon} - \overline{D} \right) ds \right)^2 \right] = 0, \tag{A.13}$$

$$\lim_{\varepsilon \to 0} \mathbb{E}\left[\left(\int_0^t f(s, X_s) \left(\varepsilon^{-1} \left(\vartheta_s^{\varepsilon} \right)^2 - \overline{\Gamma}^2 \right) ds \right)^2 \right] = 0.$$
 (A.14)

Proof. The result in Eq. (A.13) follows via an argument as in the proof of Eq. (5.28) for j = 3 as given in [15] (note that, by (5.20), $\varepsilon^{-1/2} \vartheta_t^{\varepsilon}$ is uniformly bounded almost surely). The result in Eq. (A.14) follows via an argument as in the proof of Eq. (5.28) for j = 2 as given in [15]. To complete that proof it remains to show that

$$\lim_{\varepsilon \to 0} \sup_{t \in [0,T]} \mathbb{E}\left[\left(\kappa_t^{\varepsilon} \right)^2 \right] = 0, \quad \text{for} \quad \kappa_t^{\varepsilon} = \int_0^t \left(\varepsilon^{-1} \left(\vartheta_s^{\varepsilon} \right)^2 - \overline{\Gamma} \right) ds.$$

We show this in Lemma A.7. \Box

LEMMA A.7. Let

$$\kappa_t^{\varepsilon} = \int_0^t \left(\varepsilon^{-1} \left(\vartheta_s^{\varepsilon} \right)^2 - \overline{\Gamma} \right) ds,$$

then

$$\lim_{\varepsilon \to 0} \sup_{t \in [0,T]} \mathbb{E}\left[\left(\kappa_t^{\varepsilon} \right)^2 \right] = 0.$$
38

Proof. As $(a+b)^2 \leq 2a^2 + 2b^2$ we have

$$\mathbb{E}\left[\left(\kappa_{t}^{\varepsilon}\right)^{2}\right] \leq 2\varepsilon^{-2} \int_{0}^{t} ds \int_{0}^{t} ds' \operatorname{Cov}\left(\left(\vartheta_{s}^{\varepsilon}\right)^{2}, \left(\vartheta_{s'}^{\varepsilon}\right)^{2}\right) + 2\left(\int_{0}^{t} \left(\varepsilon^{-1} \mathbb{E}\left[\vartheta_{s}^{\varepsilon}\right]^{2} - \overline{\Gamma}\right) ds\right)^{2}$$

The results then follows from Lemmas A.8 and A.9 and the bound in Eq. (5.20) using dominated convergence theorem. \Box

LEMMA A.8. Let $\vartheta_t^{\varepsilon}$ be defined by (A.11). We have for any $t \in [0,T)$:

$$\lim_{\varepsilon \to 0} \varepsilon^{-1} \mathbb{E} \left[(\vartheta_t^{\varepsilon})^2 \right] = \overline{\Gamma}^2$$

where $\overline{\Gamma}$ is defined by (5.41).

Proof. We consider

$$\mathbb{E}\left[\left(\vartheta_{t}^{\varepsilon}\right)^{2}\right]\sigma_{z}^{-2} = \mathbb{E}\left[\mathbb{E}\left[\int_{t}^{T}G'(Z_{s}^{\varepsilon})\mathcal{K}^{\varepsilon}(s-t)ds \mid \mathcal{F}_{t}\right]\mathbb{E}\left[\int_{t}^{T}G'(Z_{s}^{\varepsilon})\mathcal{K}^{\varepsilon}(s-t)ds \mid \mathcal{F}_{t}\right]\right]$$
$$= 2\int_{0}^{T-t}ds\int_{s}^{T-t}ds'\mathbb{E}\left[\mathbb{E}\left[G'(Z_{s}^{\varepsilon})\mid \mathcal{F}_{0}\right]\mathbb{E}\left[G'(Z_{s'}^{\varepsilon})\mid \mathcal{F}_{0}\right]\right]\mathcal{K}^{\varepsilon}(s)\mathcal{K}^{\varepsilon}(s').$$

We can then write

$$\begin{split} \mathbb{E}\left[\left(\vartheta_{t}^{\varepsilon}\right)^{2}\right]\sigma_{z}^{-2} &= 2\int_{0}^{T-t}ds\int_{s}^{T-t}ds'\\ &\times \mathbb{E}\left[\left[\int_{\mathbb{R}}G'(\sigma_{z}\int_{-\infty}^{0}\mathcal{K}^{\varepsilon}(s-v)dW_{v}+\sigma_{0,s'}^{\varepsilon}z)p(z)dz\right]\right]\\ &\times \left[\int_{\mathbb{R}}G'(\sigma_{z}\int_{-\infty}^{0}\mathcal{K}^{\varepsilon}(s'-v)dW_{v}+\sigma_{0,s'}^{\varepsilon}z')p(z')dz'\right]\right]\mathcal{K}^{\varepsilon}(s)\mathcal{K}^{\varepsilon}(s')\\ &= 2\int_{0}^{T-t}ds\int_{s}^{T-t}ds'\int_{\mathbb{R}^{2}}dudu'\left[\int_{\mathbb{R}}G'(\sigma_{s,\infty}^{\varepsilon}u+\sigma_{0,s}^{\varepsilon}z)p(z)dz\right]\\ &\times \left[\int_{\mathbb{R}}G'(\sigma_{s',\infty}^{\varepsilon}u'+\sigma_{0,s'}^{\varepsilon}z')p(z')dz'\right]p_{\tilde{\mathcal{C}}_{\mathcal{K}}^{\varepsilon}(s,s')}(u,u')\mathcal{K}^{\varepsilon}(s)\mathcal{K}^{\varepsilon}(s'), \end{split}$$

where p(z) is the pdf of the standard normal distribution, p_C is the pdf of the (standardized) bivariate normal distribution with mean zero and covariance matrix as in Lemma 4.1, and

$$\tilde{\mathcal{C}}^{\varepsilon}_{\mathcal{K}}(s,s') = \frac{\sigma_{z}^{2} \int_{-\infty}^{0} \mathcal{K}^{\varepsilon}(s'-v) \mathcal{K}^{\varepsilon}(s-v) dv}{\sigma_{s,\infty}^{\varepsilon} \sigma_{s',\infty}^{\varepsilon}}.$$

By remarking that $(\sigma_{s,\infty}^{\varepsilon})^2 + (\sigma_{0,s}^{\varepsilon})^2 = \sigma_z^2$ and $\sigma_{s,\infty}^{\varepsilon} \sigma_{s',\infty}^{\varepsilon} \tilde{\mathcal{C}}_{\mathcal{K}}^{\varepsilon}(s,s') = \sigma_z^2 \mathcal{C}_{\mathcal{K}}^{\varepsilon}(s,s')$, with $\mathcal{C}_{\mathcal{K}}^{\varepsilon}(s,s') = \mathcal{C}_{\mathcal{K}}(s/\varepsilon,s'/\varepsilon)$, we can see that, if (Z, Z', U, U') is a four-dimensional Gaussian vector with pdf $p(z)p(z')p_{\tilde{\mathcal{C}}_{\mathcal{K}}^{\varepsilon}(s,s')}(u,u')$, then $(\sigma_{s,\infty}^{\varepsilon}U + \sigma_{0,s}^{\varepsilon}Z, \sigma_{s',\infty}^{\varepsilon}U' + \sigma_{0,s'}^{\varepsilon}Z') = (\sigma_z Y, \sigma_z Y')$ where (Y, Y') is a two-dimensional Gaussian vector with pdf $p_{\mathcal{C}_{\mathcal{K}}^{\varepsilon}(s,s')}(y,y')$. This gives

$$\mathbb{E}\left[\left(\vartheta_{t}^{\varepsilon}\right)^{2}\right] = 2\sigma_{z}^{2}\int_{0}^{T-t}ds\int_{s}^{T-t}ds'\int_{\mathbb{R}^{2}}dydy'G'(\sigma_{z}y)G'(\sigma_{z}y')p_{\mathcal{C}_{\mathcal{K}}^{\varepsilon}(s,s')}(y,y')\mathcal{K}^{\varepsilon}(s)\mathcal{K}^{\varepsilon}(s'),$$
39

$$\mathbb{E}\left[\left(\vartheta_t^{\varepsilon}\right)^2\right] = 2\varepsilon\sigma_z^2 \int_0^{\frac{T-t}{\varepsilon}} ds \int_s^{\frac{T-t}{\varepsilon}} ds' \int_{\mathbb{R}^2} dy dy' G'(\sigma_z y) G'(\sigma_z y') p_{\mathcal{C}_{\mathcal{K}}(s,s')}(y,y') \mathcal{K}(s) \mathcal{K}(s').$$

By using the fact that $\mathcal{K} \in L^1(0,\infty)$ we finally get

$$\lim_{\varepsilon \to 0} \varepsilon^{-1} \mathbb{E}\left[\left(\vartheta_t^{\varepsilon} \right)^2 \right] = \overline{\Gamma}^2,$$

with the expression (5.41) of $\overline{\Gamma}$, which completes the proof of the Lemma. LEMMA A.9. For any $0 \le t < t' < T$ we have

$$\lim_{\varepsilon \to 0} \varepsilon^{-2} \left| \operatorname{Cov} \left(\left(\vartheta_t^{\varepsilon} \right)^2, \left(\vartheta_{t'}^{\varepsilon} \right)^2 \right) \right| = 0.$$

Proof. Let us consider $0 \le t' < t \le T$. We have

$$\mathbb{E}\left[\left(\vartheta_{t}^{\varepsilon}\right)^{2}\left(\vartheta_{t'}^{\varepsilon}\right)^{2}\right] = \sigma_{z}^{4} \int_{t}^{T} ds \mathcal{K}^{\varepsilon}(s-t) \int_{t}^{T} ds' \mathcal{K}^{\varepsilon}(s'-t) \int_{t'}^{T} du \mathcal{K}^{\varepsilon}(u-t') \\ \times \int_{t'}^{T} du' \mathcal{K}^{\varepsilon}(u'-t') \mathbb{E}\left[\mathbb{E}\left[G'(Z_{s}^{\varepsilon})|\mathcal{F}_{t}\right] \mathbb{E}\left[G'(Z_{s'}^{\varepsilon})|\mathcal{F}_{t}\right] \mathbb{E}\left[G'(Z_{u'}^{\varepsilon})|\mathcal{F}_{t'}\right] \mathbb{E}\left[G'(Z_{u'}^{\varepsilon})|\mathcal{F}_{t'}\right]\right],$$

so we can write

$$\begin{split} &\operatorname{Cov}\left((\vartheta_{t}^{\varepsilon})^{2},(\vartheta_{t'}^{\varepsilon})^{2}\right) = \sigma_{z}^{4} \int_{t}^{T} ds \mathcal{K}^{\varepsilon}(s-t) \int_{t}^{T} ds' \mathcal{K}^{\varepsilon}(s'-t) \\ &\times \int_{t'}^{T} du \mathcal{K}^{\varepsilon}(u-t') \int_{t'}^{T} du' \mathcal{K}^{\varepsilon}(u'-t') \Big\{ \mathbb{E}\Big[\mathbb{E}\big[G'(Z_{s}^{\varepsilon})|\mathcal{F}_{t}\big] \mathbb{E}\big[G'(Z_{s'}^{\varepsilon})|\mathcal{F}_{t}\big] \\ &\times \mathbb{E}\big[G'(Z_{u}^{\varepsilon})|\mathcal{F}_{t'}\big] \mathbb{E}\big[G'(Z_{u'}^{\varepsilon})|\mathcal{F}_{t'}\big] \Big] - \mathbb{E}\Big[\mathbb{E}\big[G'(Z_{s}^{\varepsilon})|\mathcal{F}_{t}\big] \mathbb{E}\big[G'(Z_{s'}^{\varepsilon})|\mathcal{F}_{t}\big]\Big] \\ &\times \mathbb{E}\Big[\mathbb{E}\big[G'(Z_{u}^{\varepsilon})|\mathcal{F}_{t'}\big] \mathbb{E}\big[G'(Z_{u'}^{\varepsilon})|\mathcal{F}_{t'}\big]\Big] \Big\} \\ &= \sigma_{z}^{4} \int_{t}^{T} ds \mathcal{K}^{\varepsilon}(s-t) \int_{t}^{T} ds' \mathcal{K}^{\varepsilon}(s'-t) \\ &\times \int_{t'}^{T} du \mathcal{K}^{\varepsilon}(u-t') \int_{t'}^{T} du' \mathcal{K}^{\varepsilon}(u'-t') \Big\{\mathbb{E}\big[\mathbb{E}\big[\mathbb{E}\big[G'(Z_{s}^{\varepsilon})|\mathcal{F}_{t}\big]\mathbb{E}\big[G'(Z_{s'}^{\varepsilon})|\mathcal{F}_{t}\big]|\mathcal{F}_{t'}\big] \\ &\times \mathbb{E}\big[G'(Z_{u}^{\varepsilon})|\mathcal{F}_{t'}\big]\mathbb{E}\big[G'(Z_{u'}^{\varepsilon})|\mathcal{F}_{t'}\big] \Big] - \mathbb{E}\Big[\mathbb{E}\big[\mathbb{E}\big[G'(Z_{s}^{\varepsilon})|\mathcal{F}_{t}\big]\mathbb{E}\big[G'(Z_{s'}^{\varepsilon})|\mathcal{F}_{t}\big]\Big] \\ &\times \mathbb{E}\big[G'(Z_{u}^{\varepsilon})|\mathcal{F}_{t'}\big]\mathbb{E}\big[G'(Z_{u'}^{\varepsilon})|\mathcal{F}_{t'}\big]\Big] \Big\}, \end{split}$$

and therefore

$$\begin{split} \left| \operatorname{Cov} \left((\vartheta_t^{\varepsilon})^2, (\vartheta_{t'}^{\varepsilon})^2 \right) \right| &\leq \sigma_z^4 \|G'\|_{\infty}^2 \int_t^T ds |\mathcal{K}^{\varepsilon}(s-t)| \int_t^T ds' |\mathcal{K}^{\varepsilon}(s'-t)| \\ &\times \int_{t'}^T du |\mathcal{K}^{\varepsilon}(u-t')| \int_{t'}^T du' |\mathcal{K}^{\varepsilon}(u'-t')| \mathbb{E} \Big[\left(\mathbb{E} \Big[\mathbb{E} \big[G'(Z_s^{\varepsilon}) |\mathcal{F}_t \big] \mathbb{E} \big[G'(Z_{s'}^{\varepsilon}) |\mathcal{F}_t \big] |\mathcal{F}_{t'} \right] \\ &- \mathbb{E} \Big[\mathbb{E} \Big[G'(Z_s^{\varepsilon}) |\mathcal{F}_t \big] \mathbb{E} \Big[G'(Z_{s'}^{\varepsilon}) |\mathcal{F}_t \big] \Big] \Big)^2 \Big]^{1/2}. \end{split}$$

or

We can write for any $\tau > t > t'$:

$$Z_{\tau}^{\varepsilon} = A_{t',\tau}^{\varepsilon} + B_{t',t,\tau}^{\varepsilon} + C_{t,\tau}^{\varepsilon}, \qquad A_{t',\tau}^{\varepsilon} = \sigma_{z} \int_{-\infty}^{t'} \mathcal{K}^{\varepsilon}(\tau - u) dW_{u},$$
$$B_{t',t,\tau}^{\varepsilon} = \sigma_{z} \int_{t'}^{t} \mathcal{K}^{\varepsilon}(\tau - u) dW_{u}, \qquad C_{t,\tau}^{\varepsilon} = \sigma_{z} \int_{t}^{\tau} \mathcal{K}^{\varepsilon}(\tau - u) dW_{u},$$

with $A_{t',\tau}^{\varepsilon}, B_{t',t,\tau}^{\varepsilon}, C_{t,\tau}^{\varepsilon}$ being independent and in particular $A_{t',\tau}^{\varepsilon}$ is $\mathcal{F}_{t'}$ adapted. Therefore, with $s' \geq s \geq t > t'$, we have

$$\begin{split} & \mathbb{E}\Big[\big(\mathbb{E}\big[G'(Z_{s}^{\varepsilon})|\mathcal{F}_{t}\big]\mathbb{E}\big[G'(Z_{s'}^{\varepsilon})|\mathcal{F}_{t}\big]|\mathcal{F}_{t'}\big] - \mathbb{E}\big[\mathbb{E}\big[G'(Z_{s}^{\varepsilon})|\mathcal{F}_{t}\big]\mathbb{E}\big[G'(Z_{s'}^{\varepsilon})|\mathcal{F}_{t}\big]\big]\big)^{2}\Big] \\ &= \mathbb{E}\Big[\mathbb{E}\big[\mathbb{E}\big[G'(Z_{s}^{\varepsilon})|\mathcal{F}_{t}\big]\mathbb{E}\big[G'(Z_{s'}^{\varepsilon})|\mathcal{F}_{t}\big]|\mathcal{F}_{t'}\big]^{2}\Big] - \mathbb{E}\big[\mathbb{E}\big[G'(Z_{s}^{\varepsilon})|\mathcal{F}_{t}\big]\mathbb{E}\big[G'(Z_{s'}^{\varepsilon})|\mathcal{F}_{t}\big]\big]^{2} \\ &= \mathbb{E}\Big[G'(A_{t',s}^{\varepsilon} + B_{t',t,s}^{\varepsilon} + C_{t,s}^{\varepsilon})G'(A_{t',s'}^{\varepsilon} + B_{t',t,s'}^{\varepsilon} + \tilde{C}_{t,s'}^{\varepsilon})G'(A_{t',s}^{\varepsilon} + \tilde{B}_{t',t,s}^{\varepsilon} + \tilde{C}_{t,s'}^{\varepsilon}) \\ &\times G'(A_{t',s'}^{\varepsilon} + \tilde{B}_{t',t,s'}^{\varepsilon} + \tilde{\tilde{C}}_{t,s'}^{\varepsilon}) - G'(A_{t',s}^{\varepsilon} + B_{t',t,s}^{\varepsilon} + C_{t,s}^{\varepsilon})G'(A_{t',s'}^{\varepsilon} + B_{t',t,s'}^{\varepsilon} + \tilde{C}_{t,s'}^{\varepsilon}) \\ &\times G'(\tilde{A}_{t',s}^{\varepsilon} + \tilde{B}_{t',t,s}^{\varepsilon} + \tilde{\tilde{C}}_{t,s}^{\varepsilon})G'(\tilde{A}_{t',s'}^{\varepsilon} + \tilde{B}_{t',t,s'}^{\varepsilon} + \tilde{\tilde{C}}_{t,s'}^{\varepsilon})\Big], \end{split}$$

where each additional "tilde" refers to a new independent copy of $A^{\varepsilon}_{t',s}, B^{\varepsilon}_{t',t,s}, C^{\varepsilon}_{t,s}$. We can then write

$$\begin{split} & \mathbb{E}\Big[\Big(\mathbb{E}\big[\mathbb{E}\big[G'(Z_s^{\varepsilon})|\mathcal{F}_t\big]\mathbb{E}\big[G'(Z_{s'}^{\varepsilon})|\mathcal{F}_t\big]|\mathcal{F}_{t'}\big] - \mathbb{E}\big[\mathbb{E}\big[G'(Z_s^{\varepsilon})|\mathcal{F}_t\big]\mathbb{E}\big[G'(Z_{s'}^{\varepsilon})|\mathcal{F}_t\big]\big]\Big)^2\Big] \\ &\leq \|G'\|_{\infty}^2 \mathbb{E}\Big[\Big(G'(A_{t',s}^{\varepsilon} + \tilde{B}_{t',t,s}^{\varepsilon} + \tilde{C}_{t,s}^{\varepsilon})G'(A_{t',s'}^{\varepsilon} + \tilde{B}_{t',t,s'}^{\varepsilon} + \tilde{\tilde{C}}_{t,s'}^{\varepsilon}) \\ &- G'(\tilde{A}_{t',s}^{\varepsilon} + \tilde{B}_{t',t,s}^{\varepsilon} + \tilde{\tilde{C}}_{t,s}^{\varepsilon})G'(\tilde{A}_{t',s'}^{\varepsilon} + \tilde{B}_{t',t,s'}^{\varepsilon} + \tilde{\tilde{C}}_{t,s'}^{\varepsilon})\Big)^2\Big]^{1/2} \\ &\leq 2\|G'\|_{\infty}^2\|G'G''\|_{\infty}\Big(\mathbb{E}\big[(A_{t',s}^{\varepsilon} - \tilde{A}_{t',s}^{\varepsilon})^2\big]^{1/2} + \mathbb{E}\big[(A_{t',s'}^{\varepsilon} - \tilde{A}_{t',s'}^{\varepsilon})^2\big]^{1/2}\Big) \\ &\leq 2\sqrt{2}\|G'\|_{\infty}^2\|G'G''\|_{\infty}\Big(\mathbb{E}\big[(A_{t',s}^{\varepsilon})^2\big]^{1/2} + \mathbb{E}\big[(A_{t',s'}^{\varepsilon})^2\big]^{1/2}\Big) \\ &\leq 2\sqrt{2}\|G'\|_{\infty}^2\|G'G''\|_{\infty}\Big[\Big(\sigma_z^2\int_{-\infty}^{t'}\mathcal{K}^{\varepsilon}(s-u)^2du\Big)^{1/2} + \Big(\sigma_z^2\int_{-\infty}^{t'}\mathcal{K}^{\varepsilon}(s'-u)^2du\Big)^{1/2}\Big] \\ &\leq 4\sqrt{2}\|G'\|_{\infty}^2\|G'G''\|_{\infty}\sigma_{t'-t,\infty}^{\varepsilon} \leq C_1\big(1\wedge(\varepsilon/(t'-t))^{d-\frac{1}{2}}\big), \end{split}$$

where we used Lemma A.10 in the last inequality. Then, using the fact that $\mathcal{K} \in L^1$, this gives

$$\begin{aligned} \left| \operatorname{Cov}\left((\vartheta_t^{\varepsilon})^2, (\vartheta_{t'}^{\varepsilon})^2 \right) \right| &\leq C_2 \left(\int_t^T ds |\mathcal{K}^{\varepsilon}(s-t)| \int_{t'}^T du |\mathcal{K}^{\varepsilon}(u-t)| \right)^2 \left(1 \wedge (\varepsilon/(t'-t)))^{\frac{d}{2} - \frac{1}{4}} \right) \\ &\leq C_3 \varepsilon^2 \left(1 \wedge (\varepsilon/(t'-t)))^{\frac{d}{2} - \frac{1}{4}} \right), \end{aligned}$$

from which the lemma follows. \square

LEMMA A.10. Let $\sigma_{t,\infty}^{\varepsilon}$ be defined by (A.5). Then there exists C > 0 such that

$$\sigma_{t,\infty}^{\varepsilon} \le C \left(1 \wedge (\varepsilon/t)^{d-\frac{1}{2}} \right). \tag{A.15}$$

Proof. By assumption there exists $K, t_0 > 0$ so that $|\mathcal{K}(t)| \leq Kt^{-d}$ for $t \geq t_0$ with d > 1. Therefore, for $t \geq \varepsilon t_0$:

$$\int_t^\infty \mathcal{K}^\varepsilon(s)^2 ds \le \varepsilon^{2d-1} \int_t^\infty K^2 s^{-2d} ds = \frac{K^2}{2d-1} \left(\frac{\varepsilon}{t}\right)^{2d-1}.$$

For $t < \varepsilon t_0$ we have $\int_t^\infty \mathcal{K}^\varepsilon(s)^2 ds \leq 1$ since $\mathcal{K} \in L^2(0,\infty)$ with a L^2 -norm equal to one. This gives the desired result. \square

Let X_t be defined by (5.36). Then we have

$$Q_t^{(0)}(\tilde{X}_t) = \mathbb{E}\left[h(\tilde{X}_T) \mid \mathcal{F}_t\right].$$
(A.16)

We finish this appendix with three *effective market lemmas*:

LEMMA A.11. Let f(t, x) be smooth bounded and with bounded derivatives. Let X_t be defined by Eq. (3.1) and \tilde{X}_t be defined by Eq. (5.36). For $t, t' \in [0, T]$ we have

$$\sup_{\varepsilon \in (0,1]} \varepsilon^{-1/2} \mathbb{E}\left[\left| \mathbb{E}[f(t, X_t) - f(t, \tilde{X}_t) \mid \mathcal{F}_0] \right|^2 \right]^{1/2} < \infty,$$
(A.17)

$$\sup_{\varepsilon \in (0,1]} \varepsilon^{-1/2} \mathbb{E} \left[\left| \mathbb{E}[f(t, X_t) f(t', X_{t'}) - f(t, \tilde{X}_t) f(t', \tilde{X}_{t'}) \mid \mathcal{F}_0] \right|^2 \right]^{1/2} < \infty.$$
(A.18)

Proof. First, we prove (A.17). We apply Proposition 4.1 with h(x) = f(t, x)and T = t and we look at $M_0 = \mathbb{E}[h(X_T) | \mathcal{F}_0] = \mathbb{E}[f(t, X_t) | \mathcal{F}_0]$. Then Proposition 4.1 gives that $\lim_{\varepsilon \to 0} \varepsilon^{-1/2} \mathbb{E}[|M_0 - P(0, X_0)|^2]^{1/2} = 0$ with $P(0, x) = Q_0^{(0)}(x) + \varepsilon^{1/2} \rho Q_0^{(1)}(x)$. Therefore we have $\mathbb{E}[f(t, X_t) | \mathcal{F}_0] = Q_0^{(0)}(X_0) + O(\sqrt{\varepsilon})$. Moreover, (A.16) gives $Q_0^{(0)}(\tilde{X}_0) = \mathbb{E}[f(t, \tilde{X}_t) | \mathcal{F}_0]$. This gives (A.17) because $\tilde{X}_0 = X_0$. Second, we prove (A.18) for t < t'. We write

$$\mathbb{E}[f(t, X_t)f(t', X_{t'}) - f(t, \tilde{X}_t)f(t', \tilde{X}_{t'}) \mid \mathcal{F}_0] \\= \mathbb{E}[f(t, X_t)\mathbb{E}[f(t', X_{t'})|\mathcal{F}_t] - f(t, \tilde{X}_t)\mathbb{E}[f(t', \tilde{X}_{t'})|\mathcal{F}_t] \mid \mathcal{F}_0].$$

We apply Proposition 4.1 with h(x) = f(t', x) and T = t' and we get

$$\mathbb{E}[f(t', X_{t'}) \mid \mathcal{F}_t] = \mathcal{Q}_t^{(0)}(X_t) + O(\sqrt{\varepsilon}),$$

where $\mathcal{Q}_x^{(0)}(x)$ satisfies $\mathcal{L}_{BS}(\bar{\sigma})\mathcal{Q}_s^{(0)}(x) = 0$ for $s \in [t, t')$ with $\mathcal{Q}_{t'}^{(0)}(x) = f(t', x)$. We also have $\mathbb{E}[f(t', \tilde{X}_{t'}) | \mathcal{F}_t] = \mathcal{Q}_t^{(0)}(\tilde{X}_t)$. Therefore

$$\mathbb{E}[f(t, X_t)f(t', X_{t'}) - f(t, \tilde{X}_t)f(t', \tilde{X}_{t'}) \mid \mathcal{F}_0] \\= \mathbb{E}[f(t, X_t)\mathcal{Q}_t^{(0)}(X_t) - f(t, \tilde{X}_t)\mathcal{Q}_t^{(0)}(\tilde{X}_t) \mid \mathcal{F}_0] + O(\sqrt{\varepsilon}),$$

and we can apply (A.17) with the function $\tilde{f}(t,x) = f(t,x)\mathcal{Q}_t^{(0)}(x)$ to get the desired result (A.18). \Box

LEMMA A.12. Let f(t, x) be smooth bounded and with bounded derivatives. Then we have for $0 \le t \le T$:

$$\lim_{\varepsilon \to 0} \mathbb{E}\left[\left(\int_0^t f(s, X_s) \left((\sigma_s^\varepsilon)^2 - \bar{\sigma}^2\right) ds\right)^2\right] = 0.$$
(A.19)
42

Proof. This follows via an argument as in the proof of Eq. (5.28) for j = 2 as given in [15]. \Box

LEMMA A.13. Let $f_j(t,x)$, j = 1,2 be smooth bounded functions and with bounded derivatives and satisfying:

$$\mathcal{L}_{BS}(\bar{\sigma})f_j(t,x) = 0, \quad j = 1, 2.$$
 (A.20)

Let X_t be defined by Eq. (3.1) and \tilde{X}_t be defined by Eq. (5.36). Then we have for $t \in (0,T)$:

$$\lim_{\varepsilon \to 0} \mathbb{E}\left[\left| \mathbb{E}\left[\left| \int_0^t f_1(s, X_s) ds \right|^2 \mid \mathcal{F}_0 \right] - 2\mathbb{E}\left[\int_0^t f_1(s, \tilde{X}_s)^2(t-s) ds \mid \mathcal{F}_0 \right] \right| \right] = 0, \quad (A.21)$$

$$\lim_{\varepsilon \to 0} \mathbb{E} \left[\left| \varepsilon^{-1/2} \mathbb{E} \left[\int_0^t f_1(s, X_s) ds \int_0^t f_2(s, X_s) d\psi_s^\varepsilon \mid \mathcal{F}_0 \right] -\rho \overline{D} \mathbb{E} \left[\int_0^t (t-s) \left((x\partial_x) f_1(s, \tilde{X}_s) \right) f_2(s, \tilde{X}_s) ds \mid \mathcal{F}_0 \right] \right] = 0, \quad (A.22)$$

$$\lim_{\varepsilon \to 0} \mathbb{E}\left[\left| \varepsilon^{-1} \mathbb{E}\left[\left(\int_0^t f_1(s, X_s) d\psi_s^{\varepsilon} \right)^2 \mid \mathcal{F}_0 \right] - \overline{\Gamma}^2 \mathbb{E}\left[\int_0^t f_1(s, \tilde{X}_s)^2 ds \mid \mathcal{F}_0 \right] \right| \right] = 0.$$
(A.23)

Proof. Proof of (A.21): Note first that in view of Lemma A.11, Eq. (A.18), we have

$$\lim_{\varepsilon \to 0} \mathbb{E}\left[\left| \mathbb{E}\left[\left| \int_0^t f_1(s, X_s) ds \right|^2 \mid \mathcal{F}_0 \right] - \mathbb{E}\left[\left| \int_0^t f_1(s, \tilde{X}_s) ds \right|^2 \mid \mathcal{F}_0 \right] \right| \right] = 0.$$

Note next that in view of Eq. (A.20) $f_1(s, \tilde{X}_s)$ is a martingale so that

$$\mathbb{E}\left[\left|\int_{0}^{t} f_{1}(s, \tilde{X}_{s})ds\right|^{2} \mid \mathcal{F}_{0}\right] = \mathbb{E}\left[2\int_{0}^{t} f_{1}(s, \tilde{X}_{s})\int_{s}^{t} f_{1}(u, \tilde{X}_{u})duds \mid \mathcal{F}_{0}\right]$$
$$= \mathbb{E}\left[2\int_{0}^{t} f_{1}(s, \tilde{X}_{s})^{2}(t-s)ds \mid \mathcal{F}_{0}\right],$$

which gives Eq. (A.21).

Proof of (A.22): It follows from the fact that $\int_0^t f_2(u, X_u) d\psi_u^{\varepsilon}$ is a martingale

and Itô's Lemma that

$$\mathbb{E}\left[\int_{0}^{t} f_{1}(s, X_{s})ds \int_{0}^{t} f_{2}(s, X_{s})d\psi_{s}^{\varepsilon} \mid \mathcal{F}_{0}\right] \\
= \int_{0}^{t} \mathbb{E}\left[\mathbb{E}\left[\int_{0}^{t} f_{2}(u, X_{u})d\psi_{u}^{\varepsilon} \mid \mathcal{F}_{s}\right]f_{1}(s, X_{s}) \mid \mathcal{F}_{0}\right]ds \\
= \int_{0}^{t} \mathbb{E}\left[\int_{0}^{s} f_{2}(u, X_{u})d\psi_{u}^{\varepsilon} f_{1}(s, X_{s}) \mid \mathcal{F}_{0}\right]ds \\
= \int_{0}^{t} \mathbb{E}\left[\int_{0}^{s} f_{2}(u, X_{u})d\psi_{u}^{\varepsilon} \int_{0}^{s} (x^{2}\partial_{x}^{2})f_{1}(u, X_{u})\frac{1}{2}\left((\sigma_{u}^{\varepsilon})^{2} - \bar{\sigma}^{2}\right)du \mid \mathcal{F}_{0}\right]ds \\
+ \int_{0}^{t} \mathbb{E}\left[\int_{0}^{s} f_{2}(u, X_{u})d\psi_{u}^{\varepsilon} \int_{0}^{s} (x\partial_{x})f_{1}(u, X_{u})\sigma_{u}^{\varepsilon}dW_{u}^{*} \mid \mathcal{F}_{0}\right]ds \\
+ \int_{0}^{t} \mathbb{E}\left[\int_{0}^{s} f_{2}(u, X_{u})d\psi_{u}^{\varepsilon}f_{1}(0, X_{0}) \mid \mathcal{F}_{0}\right]ds.$$
(A.24)

The last term of Eq. (A.24) is zero because $\int_0^t f_2(u, X_u) d\psi_u^{\varepsilon}$ is a zero-mean martingale. It follows from Lemmas A.5 and A.12 that

$$\mathbb{E}\left[\left|\mathbb{E}\left[\varepsilon^{-1/2}\int_{0}^{s}f_{2}(u,X_{u})d\psi_{u}^{\varepsilon}\int_{0}^{s}(x^{2}\partial_{x}^{2})f_{1}(u,X_{u})\frac{1}{2}\left((\sigma_{u}^{\varepsilon})^{2}-\bar{\sigma}^{2}\right)du\mid\mathcal{F}_{0}\right]\right|\right] \\
\leq \mathbb{E}\left[\varepsilon^{-1}\left(\int_{0}^{s}f_{2}(u,X_{u})d\psi_{u}^{\varepsilon}\right)^{2}\right]^{1/2}\mathbb{E}\left[\left(\int_{0}^{s}(x^{2}\partial_{x}^{2})f_{1}(u,X_{u})\frac{1}{2}\left((\sigma_{u}^{\varepsilon})^{2}-\bar{\sigma}^{2}\right)du\right)^{2}\right]^{1/2} \\
= \mathbb{E}\left[\varepsilon^{-1}\int_{0}^{s}f_{2}(u,X_{u})(\vartheta_{u}^{\varepsilon})^{2}du\right]^{1/2}\mathbb{E}\left[\left(\int_{0}^{s}(x^{2}\partial_{x}^{2})f_{1}(u,X_{u})\frac{1}{2}\left((\sigma_{u}^{\varepsilon})^{2}-\bar{\sigma}^{2}\right)du\right)^{2}\right]^{1/2} \\
\xrightarrow{\varepsilon\to 0} 0. \tag{A.25}$$

By Lemma A.4 we have

$$\mathbb{E}\Big[\varepsilon^{-1/2}\int_0^s f_2(u, X_u)d\psi_u^{\varepsilon}\int_0^s (x\partial_x)f_1(u, X_u)\sigma_u^{\varepsilon}dW_u^* \mid \mathcal{F}_0\Big] -\rho\mathbb{E}\Big[\int_0^s f_2(u, X_u)(x\partial_x)f_1(u, X_u)\overline{D}du \mid \mathcal{F}_0\Big] =\rho\mathbb{E}\Big[\int_0^s f_2(u, X_u)(x\partial_x)f_1(u, X_u)\big(\varepsilon^{-1/2}\sigma_u^{\varepsilon}\vartheta_u^{\varepsilon} - \overline{D}\big)du \mid \mathcal{F}_0\Big].$$

By Lemma A.6, Eq. (A.13), we get

$$\mathbb{E}\left[\left|\mathbb{E}\left[\int_{0}^{s} f_{2}(u, X_{u})(x\partial_{x})f_{1}(u, X_{u})\left(\varepsilon^{-1/2}\sigma_{u}^{\varepsilon}\vartheta_{u}^{\varepsilon} - \overline{D}\right)du \mid \mathcal{F}_{0}\right]\right|\right] \\ \leq \mathbb{E}\left[\left(\int_{0}^{s} f_{2}(u, X_{u})(x\partial_{x})f_{1}(u, X_{u})\left(\varepsilon^{-1/2}\sigma_{u}^{\varepsilon}\vartheta_{u}^{\varepsilon} - \overline{D}\right)du\right)^{2}\right]^{1/2} \xrightarrow{\varepsilon \to 0} 0.$$

By Lemma A.11, Eq. (A.17), we find

$$\lim_{\varepsilon \to 0} \mathbb{E} \left[\left| \mathbb{E} \left[\int_0^s f_2(u, X_u)(x \partial_x) f_1(u, X_u) du \mid \mathcal{F}_0 \right] - \mathbb{E} \left[\int_0^s f_2(u, \tilde{X}_u)(x \partial_x) f_1(u, \tilde{X}_u) du \mid \mathcal{F}_0 \right] \right| \right] = 0.$$
44

Therefore

$$\mathbb{E}\left[\left|\mathbb{E}\left[\varepsilon^{-1/2}\int_{0}^{s}f_{2}(u,X_{u})d\psi_{u}^{\varepsilon}\int_{0}^{s}(x\partial_{x})f_{1}(u,X_{u})\sigma_{u}^{\varepsilon}dW_{u}^{*}\mid\mathcal{F}_{0}\right]\right.\\\left.\left.\left.-\rho\overline{D}\mathbb{E}\left[\int_{0}^{s}f_{2}(u,\tilde{X}_{u})(x\partial_{x})f_{1}(u,\tilde{X}_{u})du\mid\mathcal{F}_{0}\right]\right|\right]=0.$$
(A.26)

We substitute (A.25-A.26) into (A.24) and we invoke Lebesgue's dominated convergence theorem (because $\varepsilon^{-1/2}\vartheta_u^{\varepsilon}$ is uniformly bounded) to prove (A.22).

Proof of (A.23): The result follows from Lemmas A.4, A.6 and A.11. \square

Appendix B. The fOU Volatility Factor.

We use a rapid fractional Ornstein-Uhlenbeck (fOU) process as the volatility factor and describe here how this process can be represented in terms of a fractional Brownian motion. Since fractional Brownian motion can be expressed in terms of ordinary Brownian motion we also arrive at an expression for the rapid fOU process as a filtered version of Brownian motion.

A fractional Brownian motion (fBM) is a zero-mean Gaussian process $(W^H_t)_{t\in\mathbb{R}}$ with the covariance

$$\mathbb{E}[W_t^H W_s^H] = \frac{\sigma_H^2}{2} (|t|^{2H} + |s|^{2H} - |t - s|^{2H}), \tag{B.1}$$

where σ_H is a positive constant. We use the following moving-average stochastic integral representation of the fBM [21]:

$$W_t^H = \frac{1}{\Gamma(H + \frac{1}{2})} \int_{\mathbb{R}} (t - s)_+^{H - \frac{1}{2}} - (-s)_+^{H - \frac{1}{2}} dW_s,$$
(B.2)

where $(W_t)_{t \in \mathbb{R}}$ is a standard Brownian motion over \mathbb{R} . Then indeed $(W_t^H)_{t \in \mathbb{R}}$ is a zero-mean Gaussian process with the covariance (B.1) and we have

$$\sigma_H^2 = \frac{1}{\Gamma(2H+1)\sin(\pi H)}.$$
(B.3)

We introduce the ε -scaled fractional Ornstein-Uhlenbeck process (fOU) as

$$Z_t^{\varepsilon} = \sqrt{2\sin(\pi H)}\sigma_z \varepsilon^{-H} \int_{-\infty}^t e^{-\frac{t-s}{\varepsilon}} dW_s^H.$$
 (B.4)

The fractional OU process can be seen as a fractional Brownian motion with a restoring force towards zero. It is a zero-mean, stationary Gaussian process, with variance

$$\mathbb{E}[(Z_t^{\varepsilon})^2] = \sigma_z^2, \tag{B.5}$$

that is independent of ε , and covariance:

$$\mathbb{E}[Z_t^{\varepsilon} Z_{t+s}^{\varepsilon}] = \sigma_z^2 \mathcal{C}_Z \left(\frac{s}{\varepsilon}\right), \tag{B.6}$$

that is a function of s/ε only, with

$$C_Z(s) = \frac{1}{\Gamma(2H+1)} \left[\frac{1}{2} \int_{\mathbb{R}} e^{-|v|} |s+v|^{2H} dv - |s|^{2H} \right]$$

= $\frac{2\sin(\pi H)}{\pi} \int_0^\infty \cos(sx) \frac{x^{1-2H}}{1+x^2} dx.$ (B.7)
45

This shows that ε is the natural scale of variation of the fOU Z_t^{ε} . Note that the random process Z_t^{ε} is not a martingale, neither a Markov process. For $H \in (0, 1/2)$ it possesses short-range correlation properties in the sense that its correlation function is rough at zero as seen in (3.9) while it is integrable and it decays as s^{2H-2} at infinity as seen in (3.10).

Using Eqs. (B.2) and (B.4) we arrive at the moving-average integral representation of the scaled fOU as:

$$Z_t^{\varepsilon} = \sigma_z \int_{-\infty}^t \mathcal{K}^{\varepsilon}(t-s) dW_s, \qquad (B.8)$$

where $\mathcal{K}^{\varepsilon}$ is of the form (3.4)-(3.8). The kernel \mathcal{K} satisfies the assumptions set forth in Section 3 and the main properties are the following ones (valid for any $H \in (0, 1/2)$):

- (i) $\mathcal{K} \in L^2(0,\infty)$ with $\int_0^\infty \mathcal{K}^2(u) du = 1$ and $\mathcal{K} \in L^1(0,\infty)$.
- (ii) For small times $t \ll 1$:

$$\mathcal{K}(t) = \frac{\sqrt{2\sin(\pi H)}}{\Gamma(H + \frac{1}{2})} \Big(t^{H - \frac{1}{2}} + O\big(t^{H + \frac{1}{2}}\big) \Big).$$
(B.9)

(iii) For large times $t \gg 1$:

$$\mathcal{K}(t) = \frac{\sqrt{2\sin(\pi H)}}{\Gamma(H - \frac{1}{2})} \left(t^{H - \frac{3}{2}} + O\left(t^{H - \frac{5}{2}}\right) \right).$$
(B.10)

The volatility process σ_t^{ε} defined by (3.2) inherits the short-range correlation properties of the volatility driving process Z_t^{ε} . This follows from the following lemma proved in [15]:

LEMMA B.1. We denote, for j = 1, 2:

$$\langle F^j \rangle = \int_{\mathbb{R}} F(\sigma_z z)^j p(z) dz, \qquad \left\langle F'^j \right\rangle = \int_{\mathbb{R}} F'(\sigma_z z)^j p(z) dz, \qquad (B.11)$$

where p(z) is the pdf of the standard normal distribution.

- 1. The process σ_t^{ε} is a stationary random process with mean $\mathbb{E}[\sigma_t^{\varepsilon}] = \langle F \rangle$ and variance $\operatorname{Var}(\sigma_t^{\varepsilon}) = \langle F^2 \rangle \langle F \rangle^2$, independently of ε .
- 2. The covariance function of the process σ_t^{ε} is of the form

$$\operatorname{Cov}(\sigma_t^{\varepsilon}, \sigma_{t+s}^{\varepsilon}) = \left(\langle F^2 \rangle - \langle F \rangle^2\right) \mathcal{C}_{\sigma}\left(\frac{s}{\varepsilon}\right), \tag{B.12}$$

where the correlation function C_{σ} satisfies $C_{\sigma}(0) = 1$ and

$$\mathcal{C}_{\sigma}(s) = 1 - \frac{1}{\Gamma(2H+1)} \frac{\sigma_z^2 \left\langle F'^2 \right\rangle}{\left\langle F^2 \right\rangle - \left\langle F \right\rangle^2} s^{2H} + o\left(s^{2H}\right), \quad \text{for } s \ll 1, \text{ (B.13)}$$

$$\mathcal{C}_{\sigma}(s) = \frac{1}{\Gamma(2H-1)} \frac{\sigma_z^2 \langle F' \rangle^2}{\langle F^2 \rangle - \langle F \rangle^2} s^{2H-2} + o(s^{2H-2}), \quad \text{for } s \gg 1.(B.14)$$

Consequently, the process σ_t^{ε} has short-range correlation properties and its covariance function is integrable.

Appendix C. Call Option Hedging Cost and Risk.

We use below the following "Greek" identities for the European call case:

$$\frac{x^2 \partial_x^2 Q_t^{(0)}(x)}{K} = \frac{\partial_\sigma Q_t^{(0)}(x)}{K \bar{\sigma}(T-t)} = \frac{(x/K)e^{-d_+^2(x,t)/2}}{\sqrt{2\pi\tau_t}} = \frac{e^{-d_-^2(x,t)/2}}{\sqrt{2\pi\tau_t}}, \quad (C.1)$$

$$\frac{x\partial_x x^2 \partial_x^2 Q_t^{(0)}(x)}{K} = -\frac{d_-(x,t)e^{-a_-(x,t)/2}}{\sqrt{2\pi\tau_t}},$$
(C.2)

$$\frac{(x\partial_x)^2 x^2 \partial_x^2 Q_t^{(0)}(x)}{K} = \frac{\left(d_-^2(x,t) - 1\right) e^{-d_-^2(x,t)/2}}{\sqrt{2\pi}\tau_t^{3/2}},\tag{C.3}$$

with $\tau_t = (T-t)\bar{\sigma}^2$ and

$$d_{\pm}(x,t) = \frac{\log(x/K)}{\sqrt{\tau_t}} \pm \frac{\sqrt{\tau_t}}{2}$$

We will also use the following lemma:

Lemma C.1.

$$\mathbb{E}\left[e^{-d_{-}^{2}(\tilde{X}_{Ts},Ts)} \mid \mathcal{F}_{0}\right] = \exp\left(-\frac{d_{-}^{2}(X_{0},0)}{1+s}\right)f_{0}(s),\tag{C.4}$$

$$f_0(s) = \sqrt{\frac{1-s}{1+s}},$$
 (C.5)

$$\mathbb{E}\left[d_{-}^{2}(\tilde{X}_{Ts},Ts)e^{-d_{-}^{2}(\tilde{X}_{Ts},Ts)} \mid \mathcal{F}_{0}\right] = \exp\left(-\frac{d_{-}^{2}(X_{0},0)}{1+s}\right)f_{2}\left(s,d_{-}(X_{0},0)\right), \ (C.6)$$

$$f_2(s,d) = d^2 \sqrt{\frac{(1-s)^3}{(1+s)^5}} + s \sqrt{\frac{1-s}{(1+s)^3}},$$
(C.7)

$$\mathbb{E}\left[d_{-}^{4}(\tilde{X}_{Ts},Ts)e^{-d_{-}^{2}(\tilde{X}_{Ts},Ts)} \mid \mathcal{F}_{0}\right] = \exp\left(-\frac{d_{-}^{2}(X_{0},0)}{1+s}\right)f_{4}\left(s,d_{-}(X_{0},0)\right), \ (C.8)$$

$$f_4(s,d) = d^4 \sqrt{\frac{(1-s)^5}{(1+s)^9}} + 6d^2 s \sqrt{\frac{(1-s)^3}{(1+s)^7}} + 3s^2 \sqrt{\frac{1-s}{(1+s)^5}}.$$
 (C.9)

Proof. By (5.36), for any t, we have in distribution

$$\tilde{X}_t = X_0 \exp\left(\bar{\sigma}W_t^* - \frac{1}{2}\bar{\sigma}^2 t\right) = X_0 \exp\left(\bar{\sigma}\sqrt{t}Z - \frac{1}{2}\bar{\sigma}^2 t\right),$$

with \boldsymbol{Z} having the standard normal distribution, and therefore

$$d_{-}(\tilde{X}_{t},t) = \frac{\log(\tilde{X}_{t}/K)}{\sqrt{\tau_{t}}} - \frac{\sqrt{\tau_{t}}}{2} = \frac{d_{-}(X_{0},0) + Z\sqrt{t/T}}{\sqrt{1 - t/T}}$$

One can then carry out the resulting Gaussian integral upon a completion of the square in the exponential. \square

Appendix D. Vega Positivity.

The Black-Scholes price at volatility σ can be written as $Q^{(0)}(t,x) = u(T-t,x)$ where u is the solution of

$$\partial_{\tau} u = \frac{1}{2} \sigma^2 x^2 \partial_x^2 u, \quad x > 0, \tau > 0,$$
$$u(0, x) = h(x), \quad u(\tau, 0) = h(0),$$
$$47$$

with h the payoff function. Let $v(\tau, y) = u(\tau, e^y)$. The function v solves

$$\partial_{\tau} v = \frac{1}{2} \sigma^2 \left(\partial_y^2 - \partial_y \right) v, \quad y \in \mathbb{R}, \tau > 0,$$
$$v(0, y) = h(e^y), \quad \lim_{y \to -\infty} v(\tau, y) = h(0).$$

By Fourier transform, it can be expressed as

$$v(\tau, y) = \frac{1}{2\pi} \int_{\mathbb{R}} e^{\frac{\sigma^2}{2}(-\omega^2 + i\omega)\tau} \check{h}(\omega) e^{-i\omega y} d\omega, \text{ where } \check{h}(\omega) = \int_{\mathbb{R}} h(e^y) e^{i\omega y} dy.$$

Thus

$$\partial_{\sigma}Q^{(0)}(T-\tau,e^y) = \partial_{\sigma}v(\tau,y) = \frac{\sigma\tau}{2\pi} \int_{\mathbb{R}} (-\omega^2 + i\omega)e^{\frac{\sigma^2}{2}(-\omega^2 + i\omega)\tau}\check{h}(\omega)e^{-i\omega y}d\omega$$

We have

$$\begin{split} \int_{\mathbb{R}} (-\omega^2 + i\omega) e^{-\frac{\sigma^2}{2}\omega^2 \tau} \check{h}(\omega) e^{-i\omega y} d\omega &= (\partial_y^2 - \partial_y) \iint_{\mathbb{R}^2} h(e^{y'}) e^{-\frac{\sigma^2}{2}\omega^2 \tau} e^{i\omega(y'-y)} d\omega dy' \\ &= 2\pi (\partial_y^2 - \partial_y) \mathbb{E} \left[h(e^{y+\sigma\sqrt{\tau}X}) \right], \end{split}$$

where X is a standard Gaussian random variable. By combining the last two identities with $x = e^y$, we find

$$\partial_{\sigma}Q^{(0)}(T-\tau,x) = g(x), \text{ where } g(x) = \sigma \tau x^2 \partial_x^2 \mathbb{E}\left[h(xe^{\sigma\sqrt{\tau}X})\right].$$

Since h is convex and not affine $x \mapsto \mathbb{E}\left[h(xe^{\sigma\sqrt{\tau}X})\right]$ is smooth and strictly convex and hence the Vega is positive.

REFERENCES

- E. Alòs and Y. Yang, A closed-form option pricing approximation formula for a fractional Heston model, working paper, https://econ-papers.upf.edu/papers/1446.pdf 1
- [2] C. Bayer, P. K. Friz, A. Gulisashvili, B. Horvath, and B. Stemper, Short-time near-the-money skew in rough fractional volatility models, Quantitative Finance 19 (2019), pp. 779–798. 1
- [3] C. Cheridito, H. Kawaguchi, and M. Maejima, Fractional Ornstein-Uhlenbeck processes, Electronic Journal of Probability 8 (2003), pp. 1–14. 9
- [4] O. El Euch and M. Rosenbaum, Perfect hedging in rough Heston models, Ann. Appl. Probab. 28 (2018), pp. 3813–3856. 35
- [5] J.-P. Fouque and R. Hu, Optimal portfolio under fractional stochastic environment, Mathematical Finance, 29, (2019), pp. 697–734. 1
- [6] J.-P. Fouque and R. Hu, Optimal portfolio under fast mean-reverting fractional stochastic environment, SIAM J. Finan. Math. 6 (2018), pp. 564–601. 1
- [7] J.-P. Fouque and R. Hu, Portfolio optimization under fast mean-reverting and rough fractional stochastic environment, Applied Mathematical Finance 25 (2018), pp. 361–388. 1
- [8] J.-P. Fouque, G. Papanicolaou, and K. R. Sircar, *Derivatives in Financial Markets with Stochas*tic Volatility, Cambridge University Press, Cambridge, 2000. 2, 8, 10, 11, 22
- J.-P. Fouque, G. Papanicolaou, K. R. Sircar, and K. Sølna, Multiscale Stochastic Volatility for Equity, Interest Rate, and Credit Derivatives, Cambridge University Press, Cambridge, 2011. 10, 11, 22
- [10] J. P. Fouque, G. Papanicolaou, K. R. Sircar, and K. Sølna, Short time scales in S&P500 volatility, The Journal of Computational Finance 6 (2003), pp. 1–24. 22
- [11] J.-P. Fouque, R. Sircar, and T. Zariphopoulou, Mathematical finance, portfolio optimization and stochastic volatility asymptotics, Mathematical Finance 27 (2017), pp. 704–745. 1, 2

- [12] M. Fukasawa, Short-time at-the-money skew and rough fractional volatility, Quantitative Finance 17 (2017), pp. 189–198. 1
- [13] H. Funahashi and M. Kijima, Does the Hurst index matter for option prices under fractional volatility? Annals of Finance 13 (2017), pp. 55–74. 22
- [14] J. Garnier and K. Sølna, Correction to Black-Scholes formula due to fractional stochastic volatility, SIAM J. Finan. Math. 8 (2017), pp. 560–588. 9, 11, 34
- [15] J. Garnier and K. Sølna, Option pricing under fast-varying and rough stochastic volatility, Annals of Finance 14 (2018), pp. 489–516. 1, 9, 11, 15, 38, 43, 46
- [16] J. Garnier and K. Sølna, Option pricing under fast-varying long-memory stochastic volatility, Mathematical Finance 29 (2019), pp. 39–83. 1, 11, 14, 36
- [17] J. Gatheral, T. Jaisson, and M. Rosenbaum, Volatility is rough, Quantitative Finance 18 (2018), pp. 933–949. 1, 9
- [18] A. Gulisashvili, F. Viens, and X. Zhang, Small-time asymptotics for Gaussian self-similar stochastic volatility models, Applied Mathematics & Optimization, doi:10.1007/s00245-018-9497-6 (see also arXiv:1505.05256). 1
- [19] J. Hull and A. White, Optimal delta hedging for options, Journal of Banking and Finance 82 (2017), pp. 180–190. 3, 5
- [20] A. Jacquier, C. Martini, and A. Muguruza, On VIX futures in the rough Bergomi model, Quantitative Finance 18 (2018), pp. 45–61. 1
- [21] B. B. Mandelbrot and J. W. Van Ness, Fractional Brownian motions, fractional noises and applications, SIAM Review 10 (1968), pp. 422–437. 45
- [22] L. Marroni and I. Perdomo, Pricing and Hedging Financial Derivatives, Wiley, Chichester, 2014. 3
- [23] E. Renault and N. Touzi, Option hedging and implicit volatilities in a stochastic volatility model, Mathematical Finance 6 (1996), pp. 279–302. 2
- [24] R. Sircar, Hedging under Stochastic Volatility, Quantitative Analysis in Financial Markets, Vol. 2 (M. Avellaneda, ed.), World Scientific, February 2000. 2
- [25] N. Touzi, Direct characterization of the value of super-replication under stochastic volatility and portfolio constraints, Stoch. Process. Appl. 88 (2000), pp. 305–328. 2
- [26] M. Xu, Risk measure pricing and hedging in incomplete markets, Annals of Finance 2 (2006), pp. 51–71. 2